### **DSEP2x60-12A**

### HiPerFRED

High Performance Fast Recovery Diode
Low Loss and Soft Recovery
Anti-parallel legs

#### Part number

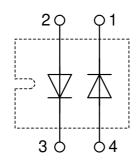
**DSEP2x60-12A** 

$V_{\text{RRM}}$	= 1	1200 V		
I <sub>FAV</sub>	<i>=</i> 2x	60 A		
t <sub>rr</sub>	=	40 ns		



Backside: isolated





### Features / Advantages:

- Planar passivated chips
- · Very low leakage current
- Very short recovery time
- Improved thermal behaviour
- Very low Irm-values
- Very soft recovery behaviour
- Avalanche voltage rated for reliable operation
- Soft reverse recovery for low EMI/RFI
- Low Irm reduces: - Power dissipation within the diode
- Turn-on loss in the commutating switch

#### **Applications:**

- Antiparallel diode for high frequency switching devices
- Antisaturation diode
- Snubber diode
- Free wheeling diode
- · Rectifiers in switch mode power supplies (SMPS)
- Uninterruptible power supplies (UPS)
- Package: SOT-227B (minibloc)
- Isolation Voltage: 3000 V~
- Industry standard outline
- RoHS compliant
- Epoxy meets UL 94V-0
- Base plate: Copper
- internally DCB isolated
- Advanced power cycling

#### Terms and Conditions of Usage

The data contained in this product data sheet is exclusively intended for technically trained staff. The user will have to evaluate the suitability of the product for the intended application and the completeness of the product data with respect to his application. The specifications of our components may not be considered as an assurance of component characteristics. The information in the valid application- and assembly notes must be considered. Should you require product information in excess of the data given in this product data sheet or which concerns the specific application of your product, please contact your local sales office. Due to technical requirements our product may contain dangerous substances. For information on the types in question please contact your local sales office. Should you intend to use the product in aviation, in health or life endangering or life support applications, please notify. For any such application we urgently recommend

to perform joint risk and quality assessments;
the conclusion of quality agreements;

- to establish joint measures of an ongoing product survey, and that we may make delivery dependent on the realization of any such measures.

IXYS reserves the right to change limits, conditions and dimensions.

Data according to IEC 60747and per semiconductor unless otherwise specified

© 2018 IXYS all rights reserved

## LIXYS

## DSEP2x60-12A

Fast Diode					Ratings			
Symbol	Definition	Conditions		min.	typ.	max.	Unit	
V <sub>RSM</sub>	max. non-repetitive reverse blocki	ng voltage	$T_{VJ} = 25^{\circ}C$			1200	V	
V <sub>RRM</sub>	max. repetitive reverse blocking v	oltage	$T_{VJ} = 25^{\circ}C$			1200	V	
I <sub>R</sub>	reverse current, drain current	V <sub>R</sub> = 1200 V	$T_{VJ} = 25^{\circ}C$			1	mA	
		$V_{R} = 1200 V$	$T_{vJ} = 150^{\circ}C$			4	mA	
V <sub>F</sub>	forward voltage drop	I <sub>F</sub> = 60 A	$T_{vJ} = 25^{\circ}C$			2.42	V	
		I <sub>F</sub> = 120 A				2.84	V	
		$I_{F} = 60 \text{ A}$	T <sub>vJ</sub> = 150°C			1.52	V	
		$I_{F} = 120 \text{ A}$				1.92	V	
I FAV	average forward current	T <sub>c</sub> = 80°C	$T_{vJ} = 150 ^{\circ}C$			60	Α	
		rectangular d = 0.5						
V <sub>F0</sub>	threshold voltage		$T_{vJ} = 150^{\circ}C$			1.15	V	
r <sub>F</sub>	slope resistance } for power in	oss calculation only				6.2	mΩ	
$\mathbf{R}_{thJC}$	thermal resistance junction to case	e				0.6	K/W	
R <sub>thCH</sub>	thermal resistance case to heatsir	nk			0.10		K/W	
P <sub>tot</sub>	total power dissipation		$T_c = 25^{\circ}C$			200	W	
I <sub>FSM</sub>	max. forward surge current	$t = 10 \text{ ms}; (50 \text{ Hz}), \text{ sine}; V_{R} = 0 \text{ V}$	$T_{VJ} = 45^{\circ}C$			800	Α	
C	junction capacitance	$V_{R} = 600 V f = 1 MHz$	$T_{VJ} = 25^{\circ}C$		48		pF	
I <sub>RM</sub>	max. reverse recovery current		$T_{vJ} = 25 °C$		13		Α	
		$I_{\rm F} = 60  \text{A};  V_{\rm R} = 600  \text{V}$	$T_{vJ} = 100 ^{\circ}C$		20		Α	
t <sub>rr</sub>	reverse recovery time	I <sub>F</sub> = 60 A; V <sub>R</sub> = 600 V -di <sub>F</sub> /dt = 200 A/μs	$T_{VJ} = 25 \degree C$		85		ns	
		)	$T_{vJ} = 100 ^{\circ}C$		250		ns	

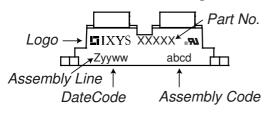
20180806d

## LIXYS

### DSEP2x60-12A

Package SOT-227B (minibloc)					Ratings			
Symbol	Definition	Conditions			min.	typ.	max.	Unit
I <sub>RMS</sub>	RMS current	per terminal					100	А
T <sub>vj</sub>	virtual junction temperatur	е			-40		150	°C
T <sub>op</sub>	operation temperature				-40		125	°C
<b>T</b> <sub>stg</sub>	storage temperature				-40		150	°C
Weight						30		g
M <sub>D</sub>	mounting torque				1.1		1.5	Nm
M <sub>T</sub>	terminal torque				1.1		1.5	Nm
d <sub>Spp/App</sub>	araanaaa diatanaa an aurf	ace   striking distance through air	terminal to terminal	10.5	3.2			mm
<b>d</b> <sub>Spb/Apb</sub>	creepage distance on sum	ace   Sinking distance iniough an	terminal to backside	8.6	6.8			mm
V	isolation voltage	t = 1 second			3000			V
		t = 1 minute	50/60 Hz, RMS; liso∟ ≤ 1 mA		2500			V

**Product Marking** 



Ordering	Ordering Number	Marking on Product	Delivery Mode	Quantity	Code No.
Standard	DSEP2x60-12A	DSEP2x60-12A	Tube	10	495840

Similar Part	Package	Voltage class
DSEP2x61-12A	SOT-227B (minibloc)	1200

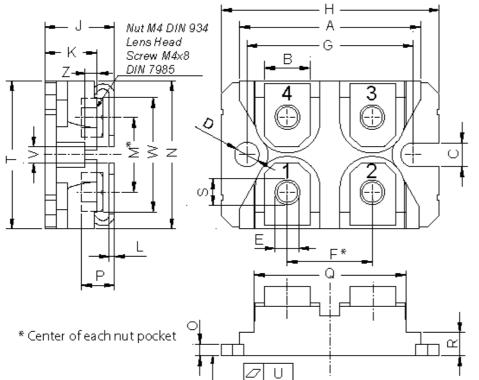
Equiva	alent Circuits for	Simulation	* on die level	T <sub>vj</sub> = 150 °C
	- Ro-	Fast Diode		
V <sub>0 max</sub>	threshold voltage	1.15		V
$\mathbf{R}_{0 \text{ max}}$	slope resistance *	4.3		mΩ

IXYS reserves the right to change limits, conditions and dimensions.

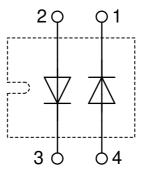
20180806d



### Outlines SOT-227B (minibloc)



Dim.	Millir	neter	Inc	hes
Dim.	min	max	min	max
Α	31.50	31.88	1.240	1.255
B	7.80	8.20	0.307	0.323
С	4.09	4.29	0.161	0.169
D	4.09	4.29	0.161	0.169
E	4.09	4.29	0.161	0.169
F	14.91	15.11	0.587	0.595
G	30.12	30.30	1.186	1.193
Н	37.80	38.23	1.488	1.505
J	11.68	12.22	0.460	0.481
К	8.92	9.60	0.351	0.378
L	0.74	0.84	0.029	0.033
Μ	12.50	13.10	0.492	0.516
Ν	25.15	25.42	0.990	1.001
0	1.95	2.13	0.077	0.084
Ρ	4.95	6.20	0.195	0.244
Q	26.54	26.90	1.045	1.059
R	3.94	4.42	0.155	0.167
S	4.55	4.85	0.179	0.191
Т	24.59	25.25	0.968	0.994
U	-0.05	0.10	-0.002	0.004
V	3.20	5.50	0.126	0.217
W	19.81	21.08	0.780	0.830
Ζ	2.50	2.70	0.098	0.106

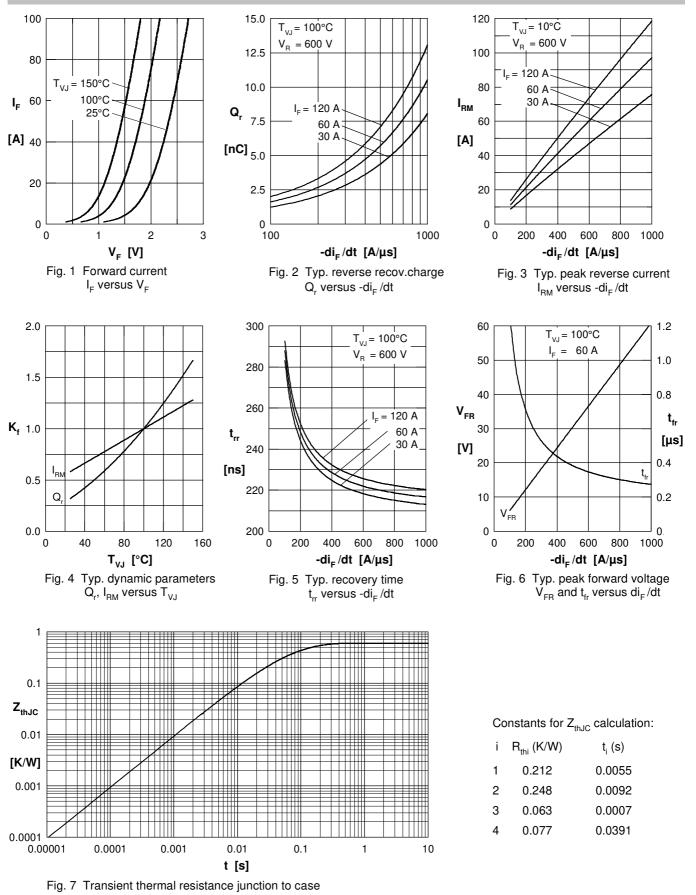


IXYS reserves the right to change limits, conditions and dimensions.

# LIXYS

### DSEP2x60-12A

### **Fast Diode**



IXYS reserves the right to change limits, conditions and dimensions.