DSEC16-06A


HiPerFRED

V_{RRM}	=	600 V		
I _{FAV}	=2x	10 A		
t _{rr}	=	30 ns		

High Performance Fast Recovery Diode Low Loss and Soft Recovery **Common Cathode**

Part number

DSEC16-06A

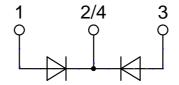


Package: TO-220

 RoHS compliant • Epoxy meets UL 94V-0

• Industry standard outline

Backside: cathode



Features / Advantages:

- Planar passivated chips
- Very low leakage current
- Very short recovery time
- Improved thermal behaviour
- Very low Irm-values
- Very soft recovery behaviour
- Avalanche voltage rated for reliable operation
- Soft reverse recovery for low EMI/RFI
- Low Irm reduces:
 - Power dissipation within the diode
- Turn-on loss in the commutating switch

Applications:

- Antiparallel diode for high frequency switching devices
- Antisaturation diode
- Snubber diode
- Free wheeling diode
- Rectifiers in switch mode power supplies (SMPS)
- Uninterruptible power supplies (UPS)

Terms Conditions of usage:

The data contained in this product data sheet is exclusively intended for technically trained staff. The user will have to evaluate the suitability of the product for the intended application and the completeness of the product data with respect to his application. The specifications of our components may not be considered as an assurance of component characteristics. The information in the valid application- and assembly notes must be considered. Should you require product information in excess of the data given in this product data sheet or which concerns the specific application of your product, please contact your local sales office. Due to technical requirements our product may contain dangerous substances. For information on the types in question please contact your local sales office. Should you intend to use the product in aviation, in health or life endangering or life support applications, please notify. For any such application we urgently recommend

to perform joint risk and quality assessments;
the conclusion of quality agreements;

- to establish joint measures of an ongoing product survey, and that we may make delivery dependent on the realization of any such measures.

IXYS reserves the right to change limits, conditions and dimensions.

Data according to IEC 60747and per semiconductor unless otherwise specified

© 2012 IXYS all rights reserved

20120705b

LIXYS

DSEC16-06A

Fast Diode				Ratings			
Symbol	Definition	Conditions		min.	typ.	max.	Unit
V _{rsm}	max. non-repetitive reverse block	ing voltage	$T_{VJ} = 25^{\circ}C$			600	V
V _{RRM}	max. repetitive reverse blocking v	oltage	$T_{VJ} = 25^{\circ}C$			600	V
I _R	reverse current, drain current	$V_R = 600 V$	$T_{VJ} = 25^{\circ}C$			60	μA
		$V_{R} = 600 V$	$T_{vJ} = 150^{\circ}C$			0.25	mA
V _F	forward voltage drop	I _F = 10 A	$T_{vJ} = 25^{\circ}C$			2.10	V
		I _F = 20 A				2.32	V
		I _F = 10 A	T _{vJ} = 150°C			1.42	V
		I _F = 20 A				1.68	V
FAV	average forward current	T _c =135°C	T _{vJ} = 175°C			10	Α
		rectangular d = 0.5					1
V _{F0}	threshold voltage		T _{vJ} = 175°C			1.03	V
r _F	slope resistance } for power lo	oss calculation only				25.1	mΩ
R_{thJC}	thermal resistance junction to cas	е				2.5	K/W
R _{thCH}	thermal resistance case to heatsi	nk			0.50		K/W
P _{tot}	total power dissipation		$T_c = 25^{\circ}C$			60	W
I _{FSM}	max. forward surge current	t = 10 ms; (50 Hz), sine; $V_R = 0 V$	$T_{VJ} = 45^{\circ}C$			50	Α
C	junction capacitance	V_{R} = 400 V f = 1 MHz	$T_{VJ} = 25^{\circ}C$		6		pF
I _{RM}	max. reverse recovery current		$T_{VJ} = 25 \degree C$		4		Α
		$I_{\rm F} = 10 \text{A}; V_{\rm R} = 100 \text{V}$	T _{vJ} = 100 °C		6		Α
t _{rr}	reverse recovery time	$\begin{cases} I_{F} = 10 \text{ A}; V_{R} = 100 \text{ V} \\ -di_{F} / dt = 200 \text{ A} / \mu \text{s} \end{cases}$	$T_{VJ} = 25 \degree C$		30		ns
)	T _{vJ} = 100 °C		90		ns

IXYS reserves the right to change limits, conditions and dimensions.

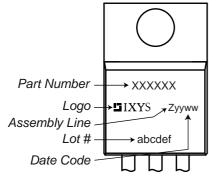
20120705b



DSEC16-06A

Package TO-220			Ratings			
Symbol	Definition	Conditions	min.	typ.	max.	Unit
I _{RMS}	RMS current	per terminal 1)			35	A
T _{vj}	virtual junction temperature		-55		175	°C
T _{op}	operation temperature		-55		150	°C
T _{stg}	storage temperature		-55		150	°C
Weight				2		g
M _D	mounting torque		0.4		0.6	Nm
F _c	mounting force with clip		20		60	N





Ordering	Ordering Number	Marking on Product	Delivery Mode	Quantity	Code No.
Standard	DSEC16-06A	DSEC16-06A	Tube	50	475130

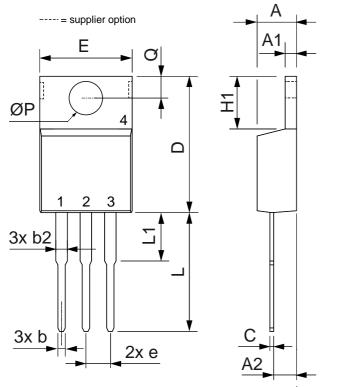
Similar Part	Package	Voltage class
DSEC16-06AC	ISOPLUS220AB (3)	600

Equiva	alent Circuits for	Simulation	* on die level	T _{vj} = 175 °C
)-[Fast Diode		
V _{0 max}	threshold voltage	1.03		V
$R_{0 max}$	slope resistance *	22		mΩ

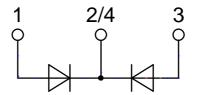
IXYS reserves the right to change limits, conditions and dimensions.

DSEC16-06A

Outlines TO-220

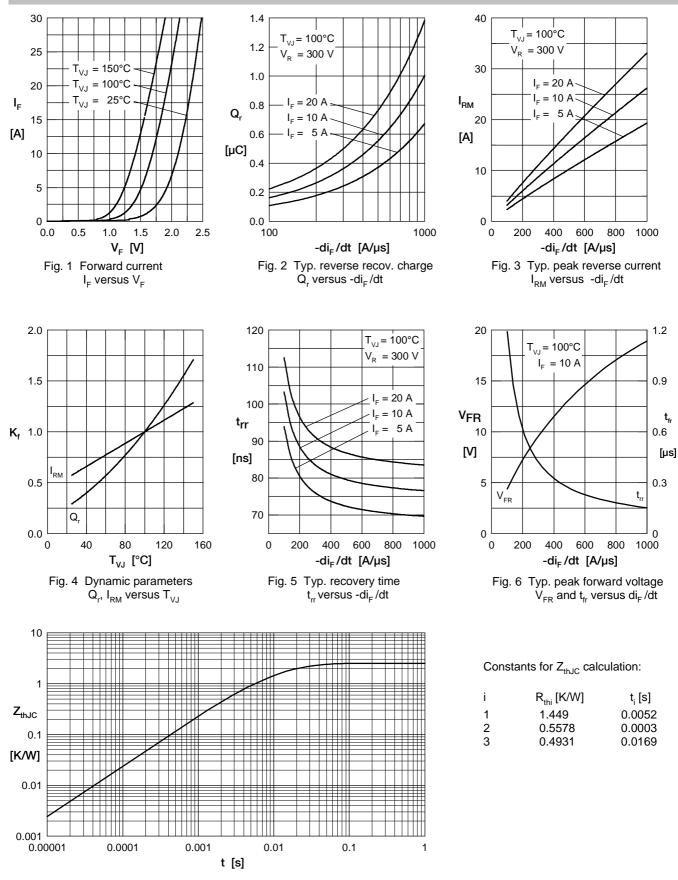


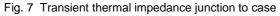
Dim.	Millimeter		Inches	
	Min.	Max.	Min.	Max.
A	4.32	4.82	0.170	0.190
A1	1.14	1.39	0.045	0.055
A2	2.29	2.79	0.090	0.110
b	0.64	1.01	0.025	0.040
b2	1.15	1.65	0.045	0.065
С	0.35	0.56	0.014	0.022
D	14.73	16.00	0.580	0.630
E	9.91	10.66	0.390	0.420
е	2.54	BSC	0.100	BSC
H1	5.85	6.85	0.230	0.270
L	12.70	13.97	0.500	0.550
L1	2.79	5.84	0.110	0.230
ØP	3.54	4.08	0.139	0.161
Q	2.54	3.18	0.100	0.125



DSEC16-06A

Fast Diode





IXYS reserves the right to change limits, conditions and dimensions.

20120705b