

ADI CABIN ELECTRONICS SYSTEM

Application Description

ADI's cabin electronics system includes head-unit, audio amplifiers, and an audio bus.

The host system combines the functions of audio/video playback, navigation, driver assistance, and in-car communications into one device, offering the driver a comfortable and convenient driving experience. The typical features of the system include FM/AM/digital/satellite radio, CD/ DVD player, multimedia peripheral connection, rear-seat entertainment, navigation, camera integration, gesture recognition, voice recognition, Bluetooth[®], and wireless communication connections.

The stand-alone audio amplifier is connected to the multichannel speakers to transform vehicles into a diverse acoustic environment, providing high fidelity audio enjoyment. Typical features of the system include powerful sound processing, active noise reduction within the car, and engine sound simulation.

The audio bus is used for the transmission of audio and control signals among the head unit, amplifier, active noise-reduction module, and microphone/microphone array.

System Requirements and Design Challenges

In addition to the basic audio/video playback function, a modern automotive infotainment system is expected to deliver better performance in terms of audio/video quality, connectivity, its human-machine interface, ease of operation, and power consumption. The system features various highly efficient digital signal processing technologies that are integrated with advanced audio algorithms so as to improve the acoustic experience and reinforce the acoustic response inside the car.

Solutions from ADI

As a leading company with years of experience in high performance signal processing and automotive electronics, ADI offers a variety of infotainment systems that are qualified for automotive applications.

ADI offers a wide range of video decoding converters, transcoders and coprocessors with outstanding signal performance and functionality. We can also provide low power LVDS/HDMI[®]/MHL/APIX2 interface devices.

ADI's automotive audio bus (A²B[®]) is mainly used to connect audio modules. Only a pair of twisted-pair cables need be used to transmit audio and control signals, as well as providing power supply.

The fixed-point audio DSP, SigmaDSP[®], floating-point audio DSP, SHARC[®] DSP, and multicore floating-point audio SOC Griffin produced by ADI are widely adopted in host systems and stand-alone audio amplifiers as the audio processor dedicated to high quality, efficient postprocessing or routing/mixing. The award-winning graphical user interface, SigmaStudio[™], makes DSP programming as simple as drawing a flowchart.

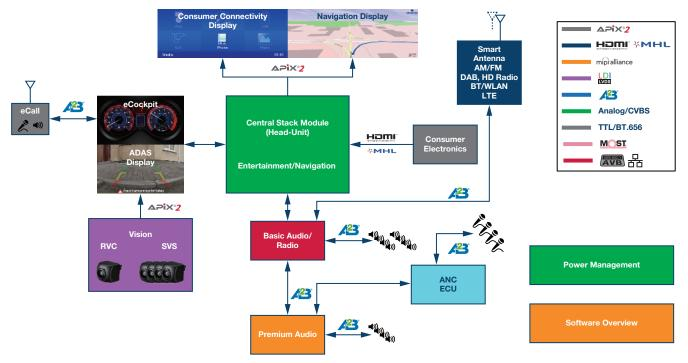
ADI's highly integrated Blackfin[®] DSP series is applicable for multimedia connections, network connections, and software audio processing applications.

In addition to DSP, ADI provides a wide range of software modules, such as decoders, surround sound, virtualization, echo elimination, noise-reduction during communication, and active noise-reduction.

ADI offers rich channel options for our audio encoding converters, with extremely high SNR/THD.

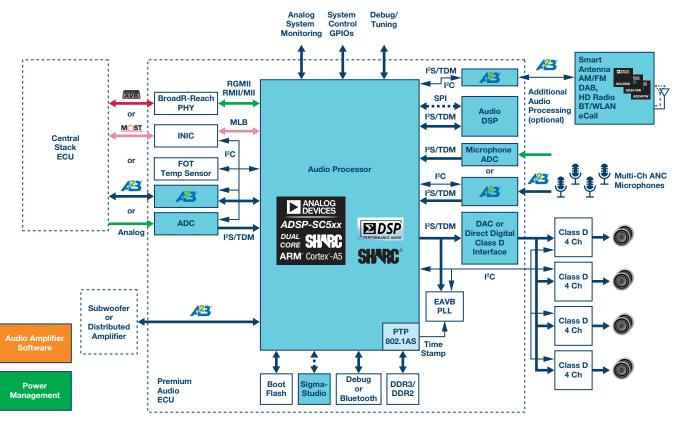
ADI's multifunction photometric sensor and signal conditioning technology are integrated with AFE, ADC, LED drives, and a timing core. As such they can be used in numerous optical measurement applications—for example, in-cabin near-distance detection and gesture recognition.





Note: The signal chains above are representative of the host design. The technical requirements of the blocks vary, but the products listed in the table below are representative of ADI's solutions that meet some of those requirements.





Note: The signal chains above are representative of the design of stand-alone audio amplifier. The technical requirements of the blocks vary, but the products listed in the table below are representative of ADI's solutions that meet some of those requirements.

ADI Products

Part Number	Description	Package	Key Advantages		
SigmaDSP					
ADAU1401AW	28-/56-bit, 50 MIPS, 4 kB parameter RAM, 2×ADC, 4×DAC, 8 inputs and 8 outputs digital audio, 12× GPI0, EEPROM self-boot supported	48-lead LQFP	Sigma100, built-in ADC and DAC		
ADAU1442/ ADAU1445/ ADAU1446W	28-/56-bit, 175 MIPS, 16 kB parameter RAM, 24 inputs and 24 outputs digital audio, 12×GPIO, sample rate converter, self-boot supported	100-lead TQFP 100-lead LQFP	Sigma200, high MIPS, multiple audio channels, sample rate converter		
ADAU1450/ ADAU1451/ ADAU1452W	32-bit, 294 MIPS, 40 kB parameters/data RAM, 48-channel digital audio input and output, 10 SAR AUX control ADC, 16-channel sample rate converter, EEPROM self-boot supported	72-lead LFCSP	Sigma300, higher MIPS, more audio channels, sample rate converter		
SHARC DSP					
ADSP-21477/ ADSP-21478/ ADSP-21479W	32-/40-bit floating-point, 266 MHz, 3 Mb SRAM, FIR/IIR/FFT accelerometer, 16-bit SDRAM interface, S/PDIF/DTCP, 8× I²S/TDM, 2× SPI, 16× PWM	88-lead LFCSP 100-lead LQFP	Low cost version of the fourth generation SHARC processor		
ADSP-21486/ ADSP-21487/ ADSP-21488/ ADSP-21489W	32-/40-bit floating-point, 400 MHz, 3 Mb SRAM, FIR/IIR/FFT accelerometer, 16-bit SDRAM interface, S/PDIF/DTCP, 8× I²S/TDM, 2× SPI, 16× PWM	100-lead LQFP 176-lead LQFP	Low cost version of the fourth generation SHARC processor		
ADSP-SC582/ ADSP-SC583/ ADSP-SC584/ ADSP-SC587W/ ADSP-21583/ ADSP-21584W	gigabit Ethernet (with AV), MLB, USB, CAN, and SDIO, each SHARC+ core is equipped with large capacity 384 kB L1 SRAM, 1MB shared L2 SRAM and advance DMA features, high performance external storage ports including	349-ball BGA 529-ball BGA	High performance SOC with at most dual-core SHARC+ floating point DSP and ARM Cortex-A5 integrated		
Blackfin DSP					
BF592W	400 MHz, 68 kB L1, 2× SPI, 2× SPORT, 2× UART, 1× PPI, 32× GPI0	64-lead LFCSP	Low cost, universal		
BF531/ BF532/ BF533W	400 MHz/600 MHz, 52 kB/84 kB/148 kB SRAM, 1× SPI, 2× SPORT, 1× UART, 1× PPI, 16× GPI0	160-ball BGA/ 169-ball BGA 176-lead LQFP	Low power, universal		
BF534W	500 MHz, 132 kB SRAM, 1× CAN, 1× SPI, 2× SPORT, 2× UART, 1× PPI, 48×GPIO	182-ball BGA/ 208-ball BGA	CAN PHY		
BF539W	533 MHz, 148 kB SRAM, 1× CAN, 3× SPI, 4× SPORT, 3× UART, 1× PPI, 38×GPIO	316-ball BGA	CAN PHY, navigation/entertainment/audio processing		
BF700/ BF701/ BF702/ BF703/ BF703/ BF704/ BF705/ BF706/ BF707W	400 MHz, 128 kB L1 SRAM, 128 kB/256 kB/512 kB/ 1024 kB L2 SRAM, 512 kB ROM, 2× CAN, 3× SPI, 2× SPORT, 2× UART, 1× PPI, 43× GPI0/47× GPI0	88-ball BGA/ 184-ball BGA	Low power, general-purpose		
A²B					
AD2421/ AD2422/ AD2425W	50 bps, maximum 32-channel, I ² S/TDM, I ² C, 4-loop microphone input	32-lead LFCSP	A ² B reception/transmission		
Video Coprocessor					
ADV7186W	6-channel SD/HD decoder, 3D comb filter, bitmap OSD and overlay capability, scaler & de-interlacing display controller, LVDS Rx and Tx	196-ball BGA	Hardware coprocessor, multiple functions, high simulation performance		

Part Number	Description	Package	Key Advantages
Video ADC		- raonago	noj Advantagoo
ADV7180W	CVBS decoder, SDTV, 3-channel/6-channel inputs, NTSC/PAL/SECAM input, 8-/16-bit BT656 output	32-lead LFCSP/ 40-lead LFCSP 48-lead LQFP/ 64-lead LQFP	Best-in-class simulation performance
ADV7181DW	RGB decoder, SD/HDTV, 6-channel inputs, NTSC/PAL/SECAM input, 8-/16-bit BT656 output	64-lead LQFP	Best-in-class simulation performance
ADV7182W	CVBS decoder, SDTV, SE/differential input, NTSC/PAL/SECAM input, 8-bit BT656 output, cable diagnostics	32-lead LFCSP	Single-ended/differential input, cable diagnostics
ADV7280/ ADV7280-MW	CVBS decoder, SDTV, 4-channel/8-channel inputs, NTSC/PAL/SECAM input, 8-bit BT656 output/MIPI output, interlaced-to-progressive conversion	32-lead LFCSP	MIPI output, interlaced-to-progressive conversion
ADV7281/ ADV7281-M/ ADV7281-MAW	CVBS decoder, SDTV, 4-channel/6-channel/8-channel input, differential input supported, NTSC/PAL/SECAM input, 8-bit BT656 output/MIPI output, two-way diagnostic input	32-lead LFCSP	Single-ended/differential input, MIPI input/ output with diagnostics
ADV7282/ ADV7282-MW	CVBS decoder, SDTV, 4-channel/6-channel input, differential input supported, NTSC/PAL/SECAM input, 8-bit BT656 output/MIPI output, interlaced-to-progressive conversion, two-way diagnostic input	32-lead LFCSP	Single-ended/differential input, MIPI output, interlaced-to-progressive conversion, with diagnostics
Video DAC			
ADV7390/ ADV7391/ ADV7392/ ADV7393W	SD/HD encoder, YCrCb/RGB input, CVBS/S-video/YPrPb/RGB output	32-lead LFCSP 40-lead LFCSP	CVBS encoders, high simulation performance
ADV7125W	CMOS, 330 MHz, triple 8-bit video DAC, complementary outputs	48-lead LFCSP 48-lead LQFP	RGB encoders, high simulation performance
AD723W	Low cost RGB to PAL/NTSC encoder with load detect, 2.7 V to 5 V	28-lead TSSOP	Low cost RGB to PAL/NTSC encoder
Video Amplifier			
ADA4851-1/ ADA4851-2/ ADA4851-4W	Single/dual/quad video amplifier, 130 MHz, rail-to-rail output, 3 V to 10 V supply	6-lead SOT-23/ 8-lead MSOP/ 14-lead TSSOP	Video receiver, high speed, flat gain, low cost
ADA4891-1/ ADA4891-2/ ADA4891-4W	Single/dual/quad video amplifier, 220 MHz, rail-to-rail output, 2.7 V to 5.5 V supply	6-lead SOT-23/ 8-lead MSOP/ 14-lead TSSOP	Video receiver, high speed, flat gain, low cost
ADA4430-1W	Single video amplifier, fixed low-pass SD video filter, ultralow power, rail-to-rail output, 2.65 V to 6 V supply	6-lead SOT-23	Video driver, SD low-pass filter, gain flatness, low power consumption
ADA4830-1/ ADA4830-2W	Difference video amplifier, gain = 0.5, 85 MHz @ 3 dB, short-to-battery protection, 3 V to 5 V supply	8-lead LFCSP	Video receiver, short-circuit protection, low system cost
ADA4432-1/ ADA4433-1W	Single-channel SD video amplifier, battery short circuit protection, fifth-order low-pass video filter, ultralow power consumption	8-lead LFCSP 6-lead SOT-23	Video receiver, short-circuit protection, low power consumption
Video Multiplex	er		
ADG1411W	Quad SPST, 1.8 Ω $R_{\mbox{\tiny ON}},$ 170 MHz, 4.5 V to 16.5 V supply	16-lead LFCSP	Low R_{oN} , high channel matching
ADG786W	Triple SPDT, 2.5 Ω $R_{\mbox{\tiny ON}},$ 160 MHz, 1.8 V to 5.5 V supply	20-lead LFCSP	Low voltage, low R _{on}
ADG5412W	High voltage, quad SPST, latch-up	16-lead TSSOP 16-lead LFCSP	High voltage, latch-up
HDMI/MHL Rx			
ADV7611/ ADV7612W	Single-/dual-channels, HDMI v1.4a, 165 MHz, all mandatory/additional 3D video formats, 24 output pixel bus, SPDIF or 8-channel I ² S audio	62-lead LQFP 100-lead LQFP	Low power consumption
ADV7480/ ADV7481/ ADV7482W	MHL v2.1, 75 MHz; HDMI v1.4a, 165 MHz; 8-channel analog input with diagnostics, dual MIPI-CSI 2.0 outputs, 8 TTL digital input/output	100-ball BGA	Low power consumption, HDMI/MHL dual mode, MIPI-CSI 2.0 output
HDMI Tx			
ADV7511W	HDMI transmitter, 225 MHz, HDMI V1.4, DVI v1.0, 3D video formats supported, RGB, YCbCr, DDR and ITU656 input supported, 8-channel I ² S, S/PDIF audio input, maximum sampling speed of 192 KHz	100-lead LQFP	HDMI transmitters

Part Number	Description	Package	Key Advantages
APIX2 Rx		•	
ADV7782W	APIX2 receiver, dual HDCP v1.4 decoding supported, daisy-chaining; openLDI input, 85 MHz; dual MIPI-CSI 2.0 output; color gamut conversion, 4:2:2 to 4:4:4; support I ² C host, MII, HDCP repeater	100-ball BGA	APIX2 receiver, MIPI-CSI 2.0 output, OpenLDI input supported, with video processing
APIX2 Tx			
ADV7680/ ADV7682W	APIX2 transmitter, 3 Gbps; dual HDMI receiver, HDCP v1.4 content protection supported; dual display supported, 3D linear de-interlacing; BT.656 input; 7.1 channel 24-bit, stereo audio sample rate conversion; two-way communication (100 Mbps Ethernet, SPI, I ² C, GPIO)	64-lead LFCSP 100-lead LQFP	APIX2 transmitter, dual HDMI receiver, BT656 input, two-way communication, dual display supported
Audio Codecs			
ADAU1961W	24-bit, 96 kHz, 1× MIC, 2× differential ADC, 2× differential + 1× single-channel DAC, 99 dB SNR	32-lead LFCSP	Integrated MIC interface, high signal-to-noise ratio
AD1937/ AD1938W	24-bit, 192 kHz, 4× differential ADC, 8× differential/single-ended DAC, 102 dB SNR	64-lead LQFP/ 48-lead LQFP	High number of channels, high signal-to-noise ratio
ADAU1962/ ADAU1966W	24-bit, 96 kHz, $12\times/16\times$ differential DAC, 118 dB SNR	80-lead LQFP	High number of channels, high signal-to-noise ratio
ADAU1977/ ADAU1978W	24-bit, 96 kHz, 4× differential ADC, 106 dB SNR, with a microphone interface	40-lead LFCSP	High number of channels, high signal-to-noise ratio
ADAU1979W	24-bit, 192 kHz, 4× differential ADC, 4.5 V rms ac-coupled input	40-lead LFCSP	High number of channels, high signal-to-noise ratio
MEMS Gyrosco	pe/Vibration Accelerometer		
ADXRS810W	MEMS angular rate sensor, 300°/s range, 16-bit, 3.3 V/5 V power supply, SPI	16-lead SOIC	Excellent null offset, high vibration rejection ratio, continuous self-testing
ADXL312/ ADXL313W	MEMS accelerometer, three-axis, ± 1.5 g/3 g/6 g/12 g range, 2.9 mg/LSB, 2.0 V to 3.6 V power supply, SPI/I ² C	32-lead LFCSP	Ultralow power, embedded FIFO, high impact resistance
ADXL316	MEMS accelerometer, 3-axis, $\pm 16 \ g$ range (minimum), 1.8 V to 3.6 V power	12-lead LFCSP	Compact dimensions, low power consumption
Power Monitori	ing		
ADM8318/ ADM8319/ ADM8320/ ADM8321/ ADM8322W	Watchdog, manual reset, push-pull output, 26-level reset threshold, 4-level timeout reset setting, 4-level watchdog timeout reset setting	5-lead SOT-23	Low power consumption, with the watchdog, manual reset
ADM8323/ ADM8324W	Watchdog, manual reset, push-pull/open collector output, 26-level reset threshold, 4-level timeout reset setting	5-lead SOT-23	Low power consumption, with the watchdog, manual reset

 $^{*}\mbox{Suffix}$ "W" represents automotive grade

Design Resources

The SigmaStudio graphical development tool it is a software designed for programming, development, and tuning of SigmaDSP and SHARC DSPs. Common audio processing blocks can be wired together, and the compiler generates DSP-ready code and a control surface for setting and tuning parameters.

SigmaStudio standard algorithms include, but are not limited to, the following:

- FIR/IIR filters, crossovers, blocking
- > Peak detector, rms detector, level detector, slicer
- Dynamic bass, loudness, stereo capture

- Lookup table, volume control, mute
- Mixers, splitters, hard/soft clipping

SigmaStudio plug-in algorithms include but not limited to the following:

- AM3D (Power Bass)
- Dolby (DAEP, headphones, Virtual Speaker, Pro Logic)
- ▶ BBE (MP, ViVA)
- SRS (Circle Surround, Trubass, TruSurround XT, WOW, WOW HD)
- DTS (surround sensation)
- Embracing sound (TH4)
- ADI (surround sound, virtual, EAS, ultralow sound)



SHARC and Blackfin DSP Evaluation Platforms

Software Module and Algorithm:

- SigmaStudio plug-in for SHARC processors and ADSP-SC5xx
- ADSP-SC5xx audio processing framework
- Advanced noise-elimination algorithm (ADI tool box, reference framework, third-party solution)
- Ethernet AVB protocol stack

Evaluation Boards:

- ADV7180/ADV7180-M/ADV7181/ADV7182 evaluation board
- ADV7186 Evaluation Board
- ADAU1450/ADAU1451/ADAU1452 evaluation board
- ADSP-21479/ADSP-21489 evaluation board EZLITE
- ADZS-SC584-EZLITE evaluation board
- ADSP-BF592/ADSP-533/ADSP-707 evaluation board
- Evaluation boards of video amplifiers, video multiplexers, audio codecs

Circuits from the Lab®

 CN-0101: Reconstruction Video Filter Using the ADA4430-1 Amplifier After the ADV7393 Video Encoder www.analog.com/en/cn-0101

- CN-0060: Low Cost Differential Video Receiver Using the ADA4851 Amplifier and the ADV7180 Video Decoder www.analog.com/en/cn-0060
- CN-0282: USB Powered DVI/HDMI-to-VGA Converter (HDMI2VGA) with Audio Extraction—www.analog.com/en/cn-0282
- CN-0224: Quad HDMI Input, Fast Switching Multiplexer Using the ADV7612 Receiver with Extended Temperature Range www.analog.com/en/cn-0224


For More Automotive Applications and Product Information, Please Visit:

www.analog.com/en/applications/markets/automotive

Access the ADI EngineerZone for Technical Q&A: *ez.analog.com*

For Samples, Please Contact ADI Regional Offices or Visit: www.analog.com/sample

Technical Support



Engage with the Analog Devices technology experts in our online support community. Ask your tough design questions, browse FAQs, or join a conversation.

ez.analog.com

Customer Interaction Center

cic.asia@analog.com

Free Samples

www.analog.com/sample

Technical Hotline

1-800-419-0108 (India)

886-2-2650-2888 (Taiwan)

82-2-559-0745 (Korea)

Analog Devices, Inc. Worldwide Headquarters

Analog Devices, Inc. One Technology Way P.O. Box 9106 Norwood, MA 02062-9106 U.S.A. Tel: 781.329.4700 (800.262.5643, U.S.A. only) Fax: 781.461.3113

Analog Devices, Inc. Europe Headquarters

Analog Devices GmbH Otl-Aicher-Str. 60-64 80807 Munich Germany Tel: 49.89.76903.0 Fax: 49.89.76903.157

Analog Devices, Inc. Japan Headquarters

Analog Devices, KK New Pier Takeshiba South Tower Building 1-16-1 Kaigan, Minato-ku, Tokyo, 105-6891 Japan Tel: 813.5402.8200 Fax: 813.5402.1064

Analog Devices, Inc. Asia Pacific Headquarters

Analog Devices 5F, Sandhill Plaza 2290 Zuchongzhi Road Zhangjiang Hi-Tech Park Pudong New District Shanghai, China 201203 Tel: 86.21.2320.8000 Fax: 86.21.2320.8222 ©2017 Analog Devices, Inc. All rights reserved. Trademarks and registered trademarks are the property of their respective owners Ahead of What's Possible is a trademark of Analog Devices. BR15998-0-5/17

analog.com

