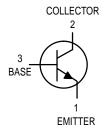
High Voltage Transistors NPN Silicon



BF420 BF422



MAXIMUM RATINGS

Rating	Symbol	BF420	BF422	Unit
Collector-Emitter Voltage	VCEO	300	250	Vdc
Collector-Base Voltage	Vсво	300	250	Vdc
Emitter-Base Voltage	VEBO	5.0		Vdc
Collector Current — Continuous	lc	500		mAdc
Total Device Dissipation @ T _A = 25°C Derate above 25°C	PD	625 5.0		mW mW/°C
Total Device Dissipation @ T _C = 25°C Derate above 25°C	PD	1.5 12		Watts mW/°C
Operating and Storage Junction Temperature Range	T _J , T _{stg}	-55 to +150		°C

THERMAL CHARACTERISTICS

Characteristic	Symbol	Max	Unit
Thermal Resistance, Junction to Ambient	$R_{ heta JA}$	200	°C/W
Thermal Resistance, Junction to Case	$R_{\theta JC}$	83.3	°C/W

ELECTRICAL CHARACTERISTICS (T_A = 25°C unless otherwise noted)

Characteristic		Symbol	Min	Max	Unit
OFF CHARACTERISTICS					
Collector-Emitter Breakdown Voltage ⁽¹⁾ (I _C = 1.0 mAdc, I _B = 0)	BF420 BF422	V(BR)CEO	300 250	_ _	Vdc
Collector–Base Breakdown Voltage (I _C = 100 μAdc, I _E = 0)	BF420 BF422	V _(BR) CBO	300 250	_ _	Vdc
Emitter-Base Breakdown Voltage ($I_E = 100 \mu Adc$, $I_C = 0$)	BF420 BF422	V(BR)EBO	5.0 5.0	_ _	Vdc
Collector Cutoff Current (V _{CB} = 200 Vdc, I _E = 0)	BF420 BF422	ICBO	_ _	0.01	μAdc
Emitter Cutoff Current (V _{EB} = 5.0 Vdc, I _C = 0)	BF420 BF422	IEBO	-	100 —	nAdc

^{1.} Pulse Test: Pulse Width \leq 300 μ s; Duty Cycle \leq 2.0%.

BF420 BF422

ELECTRICAL CHARACTERISTICS ($T_A = 25^{\circ}C$ unless otherwise noted) (Continued)

Characteristic		Symbol	Min	Max	Unit
ON CHARACTERISTICS					
DC Current Gain (I _C = 25 mAdc, V _{CE} = 20 Vdc)	BF420 BF422	hFE	50 50	_ _	_
Collector-Emitter Saturation Voltage (I _C = 20 mAdc, I _B = 2.0 mAdc)		VCE(sat)	_	0.5	Vdc
Base-Emitter Saturation Voltage (I _C = 20 mAdc, I _B = 2.0 mAdc)		V _{BE(sat)}	_	2.0	Vdc
SMALL-SIGNAL CHARACTERISTICS				•	
Current Gain — Bandwidth Product (IC = 10 mAdc, V_{CE} = 10 Vdc, f = 20 MHz)		fΤ	60	_	MHz
Common Emitter Feedback Capacitance (V _{CB} = 30 Vdc, I _E = 0, f = 1.0 MHz)		C _{re}	_	1.6	pF

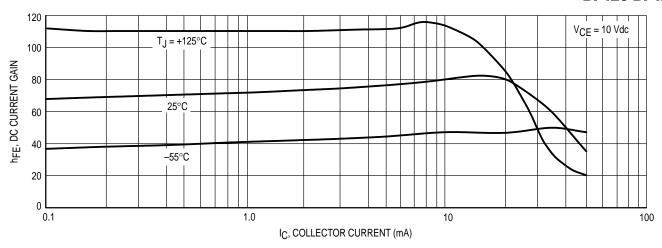


Figure 1. DC Current Gain

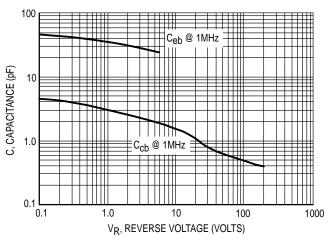


Figure 2. Capacitance

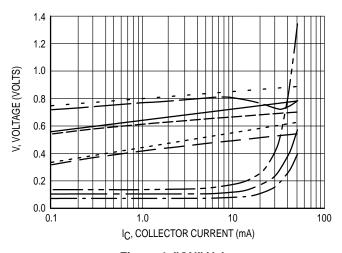


Figure 4. "ON" Voltages

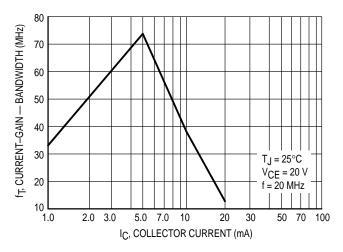
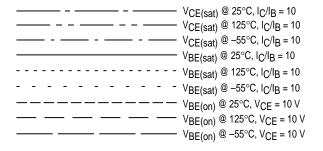
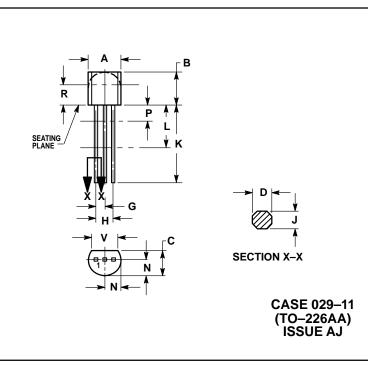


Figure 3. Current-Gain - Bandwidth



PACKAGE DIMENSIONS



NOTES:

- DIMENSIONING AND TOLERANCING PER ANSI Y14.5M, 1982.
- CONTROLLING DIMENSION: INCH.
 CONTOUR OF PACKAGE BEYOND DIMENSION R IS UNCONTROLLED.
 LEAD DIMENSION IS UNCONTROLLED IN P AND
- BEYOND DIMENSION K MINIMUM.

	INCHES		MILLIN	IETERS
DIM	MIN	MAX	MIN	MAX
Α	0.175	0.205	4.45	5.20
В	0.170	0.210	4.32	5.33
С	0.125	0.165	3.18	4.19
D	0.016	0.021	0.407	0.533
G	0.045	0.055	1.15	1.39
Н	0.095	0.105	2.42	2.66
J	0.015	0.020	0.39	0.50
K	0.500		12.70	_
L	0.250		6.35	_
N	0.080	0.105	2.04	2.66
Р		0.100		2.54
R	0.115		2.93	-
٧	0.135		3.43	

STYLE 14:

PIN 1. EMITTER

COLLECTOR

BASE

Motorola reserves the right to make changes without further notice to any products herein. Motorola makes no warranty, representation or guarantee regarding the suitability of its products for any particular purpose, nor does Motorola assume any liability arising out of the application or use of any product or circuit, and specifically disclaims any and all liability, including without limitation consequential or incidental damages. "Typical" parameters which may be provided in Motorola data sheets and/or specifications can and do vary in different applications and actual performance may vary over time. All operating parameters, including "Typicals" must be validated for each customer application by customer's technical experts. Motorola does not convey any license under its patent rights nor the rights of others. Motorola products are not designed, intended, or authorized for use as components in systems intended for surgical implant into the body, or other applications intended to support or sustain life, or for any other application in which the failure of the Motorola product could create a situation where personal injury or death may occur. Should Buyer purchase or use Motorola products for any such unintended or unauthorized application, Buyer shall indemnify and hold Motorola and its officers, employees, subsidiaries, affiliates, and distributors harmless against all claims, costs, damages, and expenses, and reasonable attorney fees arising out of, directly or indirectly, any claim of personal injury or death associated with such unintended or unauthorized use, even if such claim alleges that Motorola was negligent regarding the design or manufacture of the part. Motorola and (M) are registered trademarks of Motorola, Inc. Motorola, Inc. is an Equal Opportunity/Affirmative Action Employer.

Mfax is a trademark of Motorola, Inc.

How to reach us:

USA/EUROPE/Locations Not Listed: Motorola Literature Distribution; P.O. Box 5405, Denver, Colorado 80217. 1-303-675-2140 or 1-800-441-2447

JAPAN: Nippon Motorola Ltd.; SPD, Strategic Planning Office, 141, 4-32-1 Nishi-Gotanda, Shinagawa-ku, Tokyo, Japan. 81-3-5487-8488

Customer Focus Center: 1-800-521-6274

Mfax™: RMFAX0@email.sps.mot.com - TOUCHTONE 1-602-244-6609 - US & Canada ONLY 1-800-774-1848 Motorola Fax Back System

ASIA/PACIFIC: Motorola Semiconductors H.K. Ltd.; 8B Tai Ping Industrial Park, 51 Ting Kok Road, Tai Po, N.T., Hong Kong. 852-26629298

- http://sps.motorola.com/mfax/

HOME PAGE: http://motorola.com/sps/



 \Diamond BF420/D