

Micro Commercial Components

ROHS

Micro Commercial Components 20736 Marilla Street Chatsworth CA 91311

Phone: (818) 701-4933 Fax: (818) 701-4939 S2A-L THRU S2M-L

Features

- Lead Free Finish/Rohs Compliant (Note1) ("P"Suffix designates Compliant. See ordering information)
- High Current Capability
- Low Forward Voltage Drop.
- For Surface Mount Applications
- High Temp Soldering: 260°C for 10 Seconds At Terminals
- Epoxy meets UL 94 V-0 flammability rating
- Moisture Sensitivity Level 1

Maximum Ratings

- Operating Temperature: -55°C to +150°C
- Storage Temperature: -55°C to +150°C
- Typical Thermal Resistance; 20°C/W Junction To Lead

		Maximum		Maximum
MCC		Recurrent	Maximum	DC
Part	Device	Peak Reverse	RMS	Blocking
Number	Marking	Voltage	Voltage	Voltage
S2A-L	S2A	50V	35V	50V
S2B-L	S2B	100V	70V	100V
S2D-L	S2D	200V	140V	200V
S2G-L	S2G	400V	280V	400V
S2J-L	S2J	600V	420V	600V
S2K-L	S2K	V008	560V	800V
S2M-L	S2M	1000V	700V	1000V

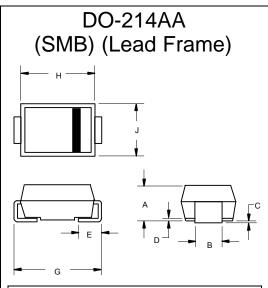
Electrical Characteristics @ 25°C Unless Otherwise Specified

Average Forward current	I _{F(AV)}	1.5A	T _J = 100°C
Peak Forward Surge Current	I _{FSM}	50A	8.3ms, half sine wave
Maximum Instantaneous Forward Voltage	V _F	1.15V	I _{FM} =1.5A; T _J = 25°C*
Maximum DC Reverse Current At Rated DC Blocking Voltage	I _R	5.0μA 125μA	T _J = 25°C T _J = 125°C
Typical Junction Capacitance	CJ	20pF	Measured at 1.0MHz, V _R =4.0V

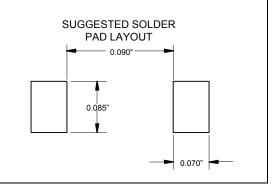
^{*}Pulse test: Pulse width 300 µsec, Duty cycle 2%

Note: 1. High Temperature Solder Exemptions Applied, see EU Directive Annex 7.

1.5 Amp Glass Passivated Silicon Rectifier 50 to 1000 Volts



DIMENSIONS							
	INCHES		ММ				
DIM	MIN	MAX	MIN	MAX	NOTE		
Α	.075	.095	1.91	2.41			
В	.077	.083	1.96	2.10			
С	.002	.008	.05	.20			
D		.02		.51			
E	.030	.060	.76	1.52			
O	.200	.220	5.08	5.59			
Н	.160	.187	4.06	4.75			
J	.130	.155	3.30	3.94			

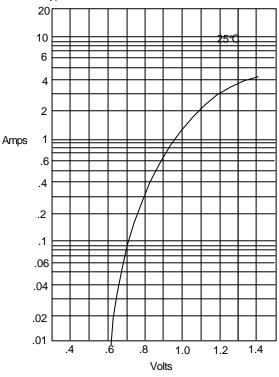


S2A-L thru S2M-L

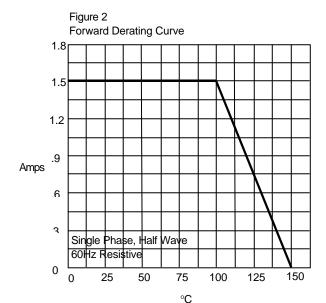


Micro Commercial Components

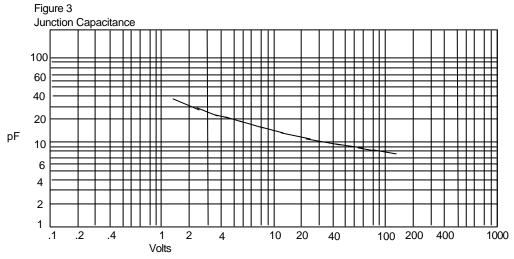
Figure 1 Typical Forward Characteristics



Instantaneous Forward Current - Amperes versus Instantaneous Forward Voltage - Volts



Average Forward Rectified Current - Amperes versus

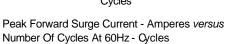


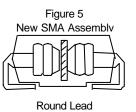
Junction Capacitance - pF versus Reverse Junction Potential (Applied V + 0.7 Volts) - Volts

S2A-L thru S2M-L



Figure 4
Peak Forward Surge Current
60
40
30
Amps 20
10
0 1 2 4 6 8 10 20 40 60 80 100
Cycles







Micro Commercial Components

Ordering Information:

Device	Packing	
Part Number-TP	Tape&Reel: 3Kpcs/Reel	

IMPORTANT NOTICE

Micro Commercial Components Corp. reserves the right to make changes without further notice to any product herein to make corrections, modifications, enhancements, improvements, or other changes. **Micro Commercial Components Corp.** does not assume any liability arising out of the application or use of any product described herein; neither does it convey any license under its patent rights, nor the rights of others. The user of products in such applications shall assume all risks of such use and will agree to hold **Micro Commercial Components Corp.** and all the companies whose products are represented on our website, harmless against all damages.

LIFE SUPPORT

MCC's products are not authorized for use as critical components in life support devices or systems without the express written approval of Micro Commercial Components Corporation.

CUSTOMER AWARENESS

Counterfeiting of semiconductor parts is a growing problem in the industry. Micro Commercial Components (MCC) is taking strong measures to protect ourselves and our customers from the proliferation of counterfeit parts. MCC strongly encourages customers to purchase MCC parts either directly from MCC or from Authorized MCC Distributors who are listed by country on our web page cited below. Products customers buy either from MCC directly or from Authorized MCC Distributors are genuine parts, have full traceability, meet MCC's quality standards for handling and storage. MCC will not provide any warranty coverage or other assistance for parts bought from Unauthorized Sources. MCC is committed to combat this global problem and encourage our customers to do their part in stopping this practice by buying direct or from authorized distributors.