

Unit : inch(mm)

SS1040HEWS-AU

SCHOTTKY BARRIER DIODE

FEATURES

- SOD-323HE low profile package
- Low forward voltage drop, low reverse current
- High Efficiency
- Acqire quality system certificate : TS16949
- AEC-Q101 qualified
- Lead free in compliance with EU RoHS 2011/65/EU directive
- Green molding compound as per IEC61249 Std. . (Halogen Free)

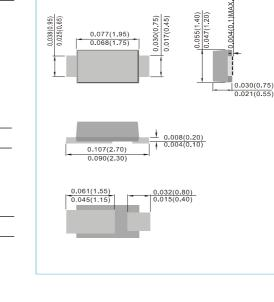
MECHANICAL DATA

- Case: SOD-323HE,Plastic
- Terminals: Solderable per MIL-STD-750, Method 2026
- Approx weight: 0.0002 ounces, 0.005 grams
- Marking: EV

APPLICATIONS

• DC/DC converters





SOD-323HE

ABSOLUTE MAXIMUM RATINGS (TA=25°C)

PARAMETER	SYMBOL	LIMITS	UNIT
Maximum Repetitive Peak Reverse Voltage	Vrrm	40	V
Maximum Average Rectified Forward Current	lo	1.0	A
Peak Forward Surge Current (Half Sine Wave , 1 cycle , non-repetitive)	I FSM	22	A
Operating Junciton Temperature Range	WLT	-40 to +150	°C
Storage Temperature Range	Тѕтс	-40 to +150	°C

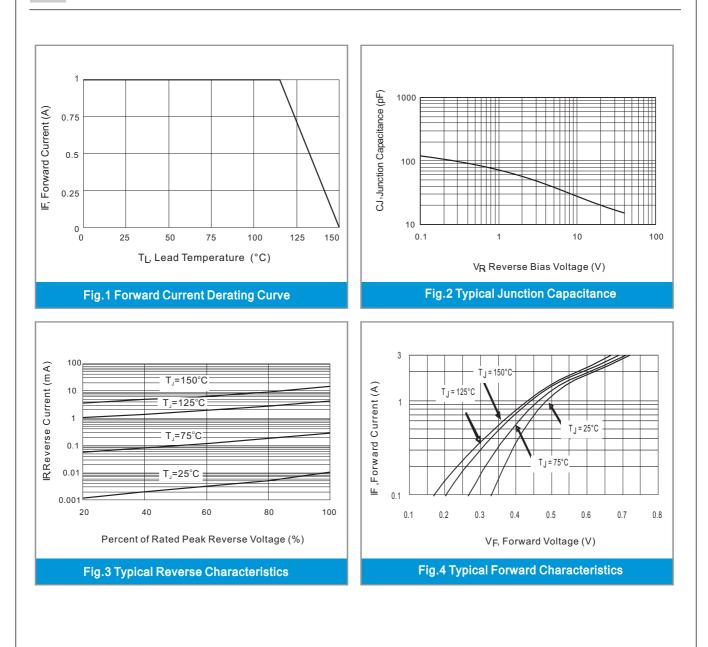
ELECTRICAL CHARACTERISTICS (TA=25°C)

PARAMETER		SYMBOL	TEST CONDITIONS	MIN.	TYP.	MAX.	UNITS
Forward Voltage		Vf1	I F=0.7A	-	0.48	-	V
		VF2	I F=1.0A	-	0.53	0.58	V
Reverse Current		I r1	VR=5V	-	0.5	-	μA
		I R2	V R=40 V	-	-	100	μA
Typical Thermal Resistance	(Note1) (Note2)	$R_{_{\theta JA}}$	Junction to Ambient	-	-	220 250	°C/W
Typical Thermal Resistance	(Note1)	$R_{_{ extsf{ hetaJL}}}$	Junction to Lead	-	-	50	°C/W

Note : 1. Mounted on P.C Board with (15mm x 50mm) copper pad areas.

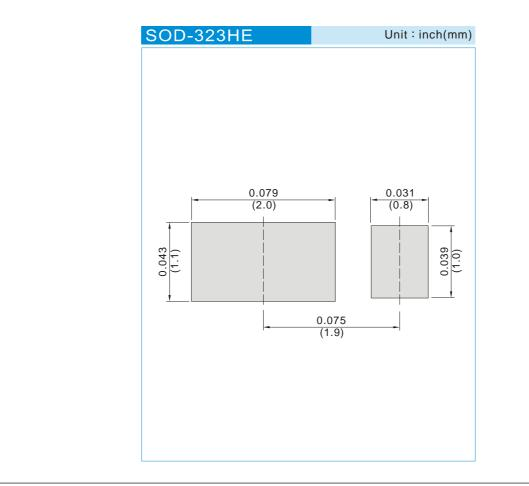
2. Mounted on a FR4 PCB, single-sided copper, mini pad.







MOUNTING PAD LAYOUT



ORDER INFORMATION

• Packing information

T/R - 12K per 13" plastic Reel

T/R - 5K per 7" plastic Reel





Part No_packing code_Version

SS1040HEWS-AU_R1_000A1 SS1040HEWS-AU_R2_000A1

For example :

RB500V-40_R2_00001



• Serial number

• Version code means HF

- Packing size code means 13"
- Packing type means T/R

Packing Code XX			Version Code XXXXX			
Packing type	1 st Code	Packing size code	2 nd Code	HF or RoHS	1 st Code	2 nd ~5 th Code
Tape and Ammunition Box (T/B)	A	N/A	0	HF	0	serial number
Tape and Reel (T/R)	R	7"	1	RoHS	1	serial number
Bulk Packing (B/P)	В	13"	2			
Tube Packing (T/P)	т	26mm	X			
Tape and Reel (Right Oriented) (TRR)	S	52mm	Y			
Tape and Reel (Left Oriented) (TRL)	L	PANASERT T/B CATHODE UP (PBCU)	U			
FORMING	F	PANASERT T/B CATHODE DOWN (PBCD)	D			



Disclaimer

- Reproducing and modifying information of the document is prohibited without permission from Panjit International Inc..
- Panjit International Inc. reserves the rights to make changes of the content herein the document anytime without notification. Please refer to our website for the latest document.
- Panjit International Inc. disclaims any and all liability arising out of the application or use of any product including damages incidentally and consequentially occurred.
- Panjit International Inc. does not assume any and all implied warranties, including warranties of fitness for particular purpose, non-infringement and merchantability.
- Applications shown on the herein document are examples of standard use and operation. Customers are responsible in comprehending the suitable use in particular applications. Panjit International Inc. makes no representation or warranty that such applications will be suitable for the specified use without further testing or modification.
- The products shown herein are not designed and authorized for equipments requiring high level of reliability or relating to human life and for any applications concerning life-saving or life-sustaining, such as medical instruments, transportation equipment, aerospace machinery et cetera. Customers using or selling these products for use in such applications do so at their own risk and agree to fully indemnify Panjit International Inc. for any damages resulting from such improper use or sale.
- Since Panjit uses lot number as the tracking base, please provide the lot number for tracking when complaining.