

UTC UNISONIC TECHNOLOGIES CO., LTD



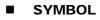
DESCRIPTION

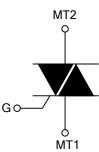
The UTC BTA40 is a 40A standard triac, it uses UTC's advanced technology to provide customers with low thermal resistance with clip bonding and high commutation capability, etc.

The UTC BTA40 is suitable for general purpose AC switching, heating regulation and on/off function in static relays, etc.

FEATURES

- * Low thermal resistance with clip bonding
- * High current capability
- * High commutation capability





ORDERING INFORMATION

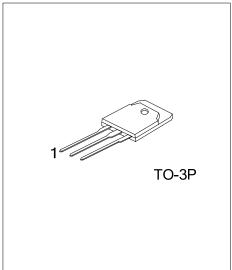
Ordering Number		Deelvere	Pin Assignment			Dealises	
Lead Free	Halogen Free	Package	1	2	3	Packing	
BTA40L-x-x-T3P-T	BTA40G-x-x-T3P-T	TO-3P	MT1	MT2	G	Tube	

BTA40 <u>L-x-x-T3P-T</u> (1)Packing Type (2)Package Type (3)Sensitivity and type (4)Voltage	 (1) T: Tube (2) T3P: TO-3P (3) refer to SENSITIVITY AND TYPE (4) 6: 600V, 8: 800V (5) bit lead Free C: Use Free 	
(5)Lead Free	(5) L: Lead Free, G: Halogen Free	

SENSITIVITY AND TYPE

PART NUMBER	VOLTAGE		SENSITIVITY	TYPF
PART NUMBER	600V	800V	SENSITIVIT	ITPE
В	0	0	50mA	STANDARD

(i): Available



TRIACS

■ ABSOLUTE MAXIMUM RATINGS

PARAMETER		SYMBOL	RATINGS	UNIT
Dn-State RMS Current (Full Sine Wave) T _C =80°C		I _{T(RMS)}	40	А
Non Repetitive Surge Peak On-State	F=50Hz, t=20ms	1	400	А
Current (Full Cycle, TJ initial=25°C)	F=60Hz, t=16.7ms	I _{TSM}	420	А
I ² t Value for Fusing	t _p =10ms	l ² t	1000	A ² s
Critical Rate of Rise of On-State Current: $I_G=2xI_{GT}$, $t_r \le 100$ ns	F=120Hz, T _J =125°C	dl/dt	50	A/µs
Non Repetitive Surge Peak Off-State Voltage	t _p =10ms, TJ=25°C	$V_{\text{DSM}}/V_{\text{RSM}}$	V_{DSM}/V_{RSM} +100	V
Peak Gate Current	t _p =20µs, TJ=125°C	I _{GM}	8	А
Average Gate Power Dissipation	TJ=125°C	P _{G(AV)}	1	W
Operating Junction Temperature		TJ	-40~+125	°C
Storage Junction Temperature		T _{STG}	-40~+150	°C

Note: Absolute maximum ratings are those values beyond which the device could be permanently damaged. Absolute maximum ratings are stress ratings only and functional device operation is not implied.

DEVICE SUMMARY

PARAMETER	SYMBOL	RATINGS	UNIT
On-State RMS Current	I _{T(RMS)}	40	А
Repetitive Peak Off-State Voltage	V _{DRM} /V _{RRM}	600	V
Triggering Gate Current	I _{GT}	50	mA

THERMAL RESISTANCES

PARAMETER		RATINGS	UNIT
Junction to Ambient	θ _{JA}	50	°C/W
Junction to Case (AC)	θ _{JC}	0.9	°C/W

■ ELECTRICAL CHARACTERISTICS (T_J=25 °C, unless otherwise specified)

PARAMETER	SYMBOL	TEST CONDITIONS		MIN	TYP	MAX	UNIT
Gate Trigger Current (Note 1)	IGT		- -			50	mA
		V _D =12V, R _L =33Ω	IV			100	mA
Gate Trigger Voltage	V _{GT}		ALL			1.3	V
Gate Non-Trigger Voltage	Vcp	$V_D = V_{DRM}, R_L = 3.3 k\Omega,$	ALL	0.2			v
	₹ GD	TJ=125°C	/ (0.2			v
Holding Current (Note 2)	Ι _Η	I⊤=500mA				80	mA
Lataking Current	١L	I _G =1.2I _{GT}	I-111-1V			70	mA
Latching Current			II			160	mA
Critical Rate of Rise of Off-State	dV/dt	V = 67% Cate Open T	125°C	500			V/µs
Voltage (Note 2)	uv/ut	$V_D = 67\% V_{DRM}$, Gate Open, T _J =125		500			v/µs
Critical Rate of Rise of Off-State							
Voltage at Commutation (Note 2)	(dV/dt)c	(dl/dt)c=20A/ms, T _J =125°C		10			V/µs

STATIC CHARACTERISTICS

PARAMETER	SYMBOL	TEST CONDITIONS	MIN	TYP	MAX	UNIT
Peak On-State Voltage (Note 2)	V _{TM}	I _{TM} =60A, t _p =380µs, T _J =25°C			1.55	V
Threshold Voltage (Note 2)	V _{TO}	TJ=125°C			0.85	V
Dynamic Resistance (Note 2)	R₀	TJ=125°C			10	mΩ
Denstitive Deals Off Otata Overset	I _{DRM}	V _{DRM} =V _{RRM} , T _J =25°C			5	μA
Repetitive Peak Off-State Current	I _{RRM}	V _{DRM} =V _{RRM} , T _J =125°C			5	mA

Notes: 1. Minimum I_{GT} is guaranted at 5% of I_{GT} max. 2. For both polarities of MT2 referenced to MT1

UTC assumes no responsibility for equipment failures that result from using products at values that exceed, even momentarily, rated values (such as maximum ratings, operating condition ranges, or other parameters) listed in products specifications of any and all UTC products described or contained herein. UTC products are not designed for use in life support appliances, devices or systems where malfunction of these products can be reasonably expected to result in personal injury. Reproduction in whole or in part is prohibited without the prior written consent of the copyright owner. The information presented in this document does not form part of any quotation or contract, is believed to be accurate and reliable and may be changed without notice.

