
LC Connectors and Adapters





Features & Benefits

- Versatile RJ-45 latching connector system
- Zirconia 1.25mm ceramic ferrule
- Tunable
 Optimizes insertion loss performance
- Simplex and duplex styles
- GR 326 and IEC 874 tested

Applications

- Telecommunication and data communication equipment
- Local Area Networks (LAN's)
- Wide Area Networks (WAN's)
- Device terminations
- Premise distribution

The LC connector was developed to meet the growing demand for smaller and easier-to-use fiber optic connectivity. With this connector, space requirements on equipment bays, in distribution panels, and on wall plates has been reduced by 50%, without sacrificing performance.

Common and proven technologies have been combined in the LC connector system to deliver a high performance and easy to implement fiber optic interface. The industry standard RJ-45 telephone plug interface provides the reliable and robust latching mechanism for this connector system while the time tested zirconia ceramic ferrule is used to terminate the fiber.

The Molex LC connectors are available in both simplex and duplex configurations. They are available in industry standard beige and blue colors, and will accommodate 900µm buffered fiber and 1.6mm and 2.4mm jacketed cable. With its 6 position tuning feature, the connector may be used to achieve unprecedented insertion loss performance by optimizing the alignment of the fiber cores. Additionally, a versatile duplex clip can be added after the connectors have been terminated, offering considerable application flexibility.

Duplex and simplex LC adapters also available in industry standard colors, compliment the connector offering. These adapters can be provided with either zirconia, ceramic or phosphor bronze sleeves.

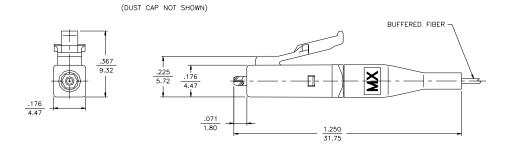
Performance and Specifications

Connector	Multimode	Singlemode	
Nominal Fiber OD	125µm	125µm	
Insertion Loss (average standard deviation)	0.10, .07 dB	.13, .06 dB	
Return Loss Minimum	20 dB	45 dB	
Cable Retention (Minimum)	15 lbs. / 67N	15 lbs. / 67N	
Mating Durability for 200 reconnects Insertion loss change	<0.2 dB	<0.2 dB	
Temperature Stability (-40°C to +75°C) Insertion loss change	<0.3 dB	<0.3 dB	
Tip Material	Ceramic	Ceramic	

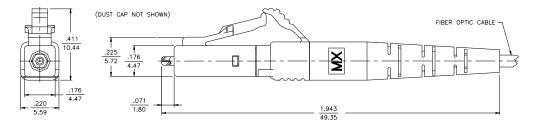


Mechanical Dimensions

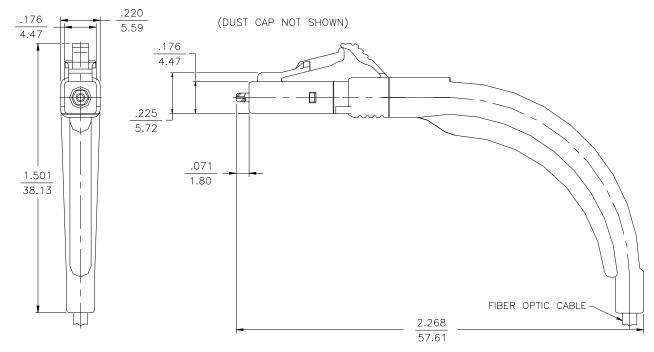
LC Connector, 900µm Boot Style



LC Connector, 1.6mm Boot Style



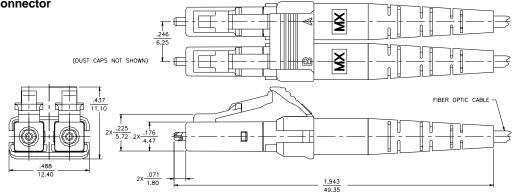
LC Connector, 90° Boot Style



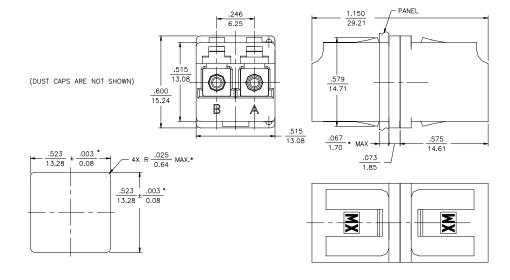
All dimensions in INCHES mm



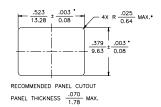
LC Duplex Connector

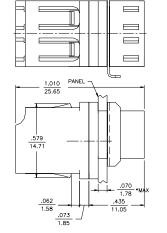


LC Duplex Adapter



LC Duplex Adapter with Retainer (For SC Panel Cutout)

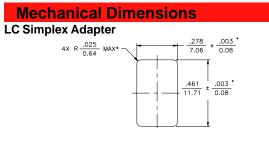


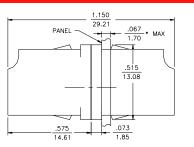


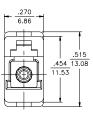
(DUST CAPS ARE NOT SHOWN)

LC Connectors and Adapters









All dimensions in INCHES mm

Standard Part Numbers

Order Number	Description	Hole Size	Cable Size
6024-3000	LC connector, MM, zirconia ferrule, beige housing, white boot	128µm	1.6mm
6024-3300	LC connector, MM, zirconia ferrule, beige housing, white boot	128µm	2.0mm
6024-3500	LC connector, MM, zirconia ferrule, beige housing, white boot	128µm	900µm buffered fiber
6024-3400	LC connector, MM, zirconia ferrule, beige housing, 90° white boot	128µm	1.6mm
6024-3600	LC connector, MM, zirconia ferrule, beige housing, 90° white boot	128µm	2.0mm
6024-5000	LC connector, SM, zirconia ferrule, blue housing, white boot	126µm	1.6mm
6024-5300	LC connector, SM, zirconia ferrule, blue housing, white boot	126µm	2.0mm
6024-5500	LC connector, SM, zirconia ferrule, blue housing, white boot	126µm	900µm buffered fiber
5024-5400	LC connector, SM, zirconia ferrule, blue housing, 90° white boot	126µm	1.6mm
6024-5600	LC connector, SM, zirconia ferrule, blue housing, 90° white boot	126µm	2.0mm
6025-3000	LC duplex connector, MM, zirconia ferrule, beige housing, white boot	128µm	1.6mm
6025-3300	LC duplex connector, MM, zirconia ferrule, beige housing, white boot	128µm	2.0mm
6025-3400			
	LC duplex connector, MM, zirconia ferrule, beige housing, 90° white boot LC duplex connector, MM, zirconia ferrule, beige housing, 90° white boot	128µm	1.6mm
025-3600		128µm	2.0mm
025-5000	LC duplex connector, SM, zirconia ferrule, blue housing, white boot	126µm	1.6mm
025-5300	LC duplex connector, SM, zirconia ferrule, blue housing, white boot	126µm	2.0mm
025-5400	LC duplex connector, SM, zirconia ferrule, blue housing, 90° white boot	126µm	1.6mm
025-5600	LC duplex connector, SM, zirconia ferrule, blue housing, 90° white boot	126µm	2.0mm
124-0010	LC simplex adapter, phosphor bronze sleeve, beige housing		
124-0000	LC simplex adapter, phosphor bronze sleeve, blue housing		
5124-1010	LC simplex adapter, zirconia sleeve, beige housing		
6124-1000	LC simplex adapter, zirconia sleeve, blue housing		
125-0110	LC duplex adapter, phosphor bronze sleeve, beige housing		
125-0100	LC duplex adapter, phosphor bronze sleeve, blue housing		
125-1110	LC duplex adapter, zirconia sleeve, beige housing		
125-1100	LC duplex adapter, zirconia sleeve, blue housing		
125-0010	LC duplex low profile adapter, phosphor bronze sleeve, beige housing		
125-0000	LC duplex low profile adapter, phosphor bronze sleeve, blue housing		
5125-1010	LC duplex low profile adapter, zirconia sleeve, beige housing		
6125-1000	LC duplex low profile adapter, zirconia sleeve, blue housing		
6125-0210	LC duplex low profile adapter, phosphor bronze sleeve, beige housing, retain	er	
5125-0200	LC duplex low profile adapter, phosphor bronze sleeve, blue housing, retained		
5125-1210		51	
5125-1210 5125-1200	LC duplex low profile adapter, zirconia sleeve, beige housing, retainer LC duplex low profile adapter, zirconia sleeve, blue housing, retainer		
125-1200	Lo duplex low profile adapter, zirconia sieeve, blue housing, retainer		
6126-1400	LC duplex adapter, zirconia sleeve, blue housing, small flange mount style,		+
6126-0410	LC duplex adapter, phosphor bronze sleeve, beige housing, small flange mount style, SC footprint		
5126-1450	LC duplex adapter, zirconia sleeve, green housing, small flange mount style		
3126-1300	LC duplex adapter, zirconia sleeve, blue housing, screw mount style, SC footprint		
0126-0310	LC duplex adapter, phosphor bronze sleeve, beige housing, screw mount st		
126-1350	LC duplex adapter, zirconia sleeve, green housing, screw mount style, SC t	rootprint	
127-1400	LC duplex adapter, zirconia sleeve, blue housing, small flange mount style,		
127-0410	LC duplex adapter, phosphor bronze sleeve, beige housing, small flange m		
5127-1450	LC duplex adapter, zirconia sleeve, green housing, small flange mount style		
127-1300	LC duplex adapter, zirconia sleeve, blue housing, screw mount style, single	side shutters, SC foo	tprint
5127-0310	LC duplex adapter, phosphor bronze sleeve, beige housing, screw mount s	tyle, single side shutte	rs, SC footprint
127-1350	LC duplex adapter, zirconia sleeve, green housing, screw mount style, sing	le side shutters, SC fo	ootprint
5128-1300	LC duplex adapter, zirconia sleeve, blue housing, screw mount style, double	e side shutters, SC for	otprint
5128-0310	LC duplex adapter, phosphor bronze sleeve, beige housing, screw mount st		
128-1350	LC duplex adapter, zirconia sleeve, green housing, screw mount style, dou		•
128-1400	LC duplex adapter, zirconia sleeve, blue housing, small flange mount style,		
5128-0410	LC duplex adapter, phosphor bronze sleeve, beige housing, small flange me		
128-1450	LC duplex adapter, prosphor bronze steeve, beige housing, small flange mount style		<i>i i</i>
001-0064 Rev. 7	USA/30MFO/2000.09		©2000, N

Molex reserves the right to make any changes to the product(s) or information contained herein without notice. No liability is assumed as a result of their use or application.