

Micro Commercial Components



Micro Commercial Components 20736 Marilla Street Chatsworth CA 91311

Phone: (818) 701-4933 Fax: (818) 701-4939 US1A THRU US1M

Features

- Lead Free Finish/RoHS Compliant(Note 1) ("P" Suffix designates RoHS Compliant. See ordering information)
- Glass Passivated Chip
- Ultra Fast Switching For High Efficiency
- For Surface Mounted Applications
- Low Forward Voltage Drop And High Current Capability
- Low Reverse Leakage Current
- Epoxy meets UL 94 V-0 flammability rating
- Moisture Sensitivity Level 1

Maximum Ratings

- Operating Temperature: -65°C to +175°C
- Storage Temperature: -65°C to +175°C
- Maximum Thermal Resistance; 30°C/W Junction To Lead

MCC	Device	Maximum	Maximum	Maximum
Catalog	Marking	Recurrent	RMS	DC
Number		Peak Reverse	Voltage	Blocking
		Voltage		Voltage
US1A	US1A	50V	35V	50V
US1B	US1B	100V	70V	100V
US1C	US1C	150V	105V	150V
US1D	US1D	200V	140V	200V
US1G	US1G	400V	280V	400V
US1J	US1J	600V	420V	600V
US1K	US1K	800V	560V	V008
US1M	US1M	1000V	700V	1000V

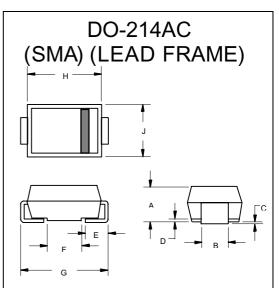
Electrical Characteristics @ 25°C Unless Otherwise Specified

Average Forward Current	$I_{F(AV)}$	1.0A	T _L = 110°C
Peak Forward Surge	I _{FSM}	30A	8.3ms, half sine
Current			
Maximum			
Instantaneous			
Forward Voltage			
ÚS1A-1D	V_{F}	1.0V	$I_{FM} = 1.0A;$
US1G		1.4V	T」= 25°C
US1J-1M		1.7V	
Maximum DC			
Reverse Current At	I_R	10uA	T _A = 25°C
Rated DC Blocking		100uA	T _A = 100°C
Voltage			14 100 0
Maximum Reverse			
Recovery Time	_	50ns	1 -0 54 1 -4 04
US1A-US1G	T_{rr}	75ns	I _F =0.5A, I _R =1.0A,
US1J~US1K US1M		100ns	I _{rr} =0.25A
Typical Junction			
Capacitance			
US1A-1G	CJ	20pF	Measured at
US1J-1M		17pF	1.0MHz, V _R =4.0V

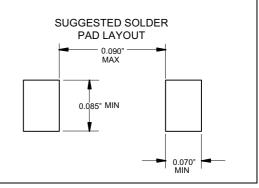
*Pulse test: Pulse width 300 sec, Duty cycle 1%

Notes: 1. High Temperature Solder Exemption Applied, see EU Directive Annex Notes 7.

1 Amp Ultra Fast Rectifier 50 to 1000 Volts



Dimensions						
	INCHES		ММ			
DIM	MIN	MAX	MIN	MAX	NOTE	
Α	.079	.096	2.00	2.44		
В	.050	.064	1.27	1.63		
С	.002	.008	.05	.20		
D		.02		.51		
Е	.030	.060	.76	1.52		
F	.065	.091	1.65	2.32		
G	.189	.220	4.80	5.59		
Η	.157	.181	4.00	4.60		
J	.090	.115	2.25	2.92		

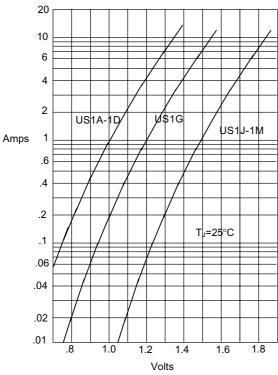


US1A thru US1M

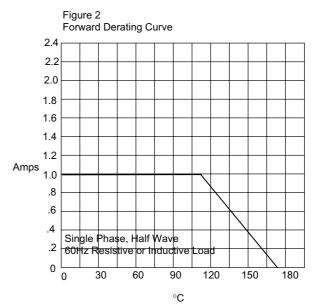
·M·C·C·

Micro Commercial Components

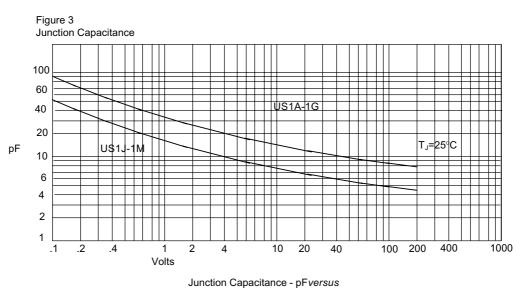
Figure 1 Typical Forward Characteristics



Instantaneous Forward Current - Amperes*versus* Instantaneous Forward Voltage - Volts



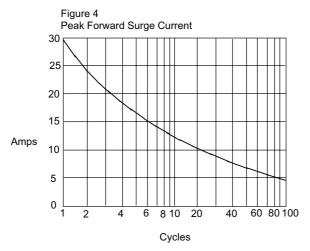
Average Forward Rectified Current - Amperes/ersus Lead Temperature -°C



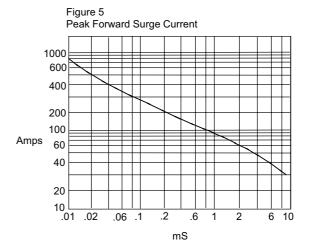
US1A thru US1M



Micro Commercial Components

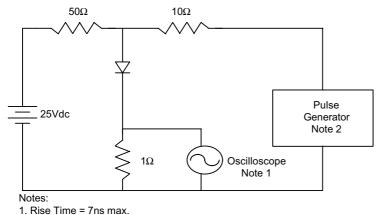


Peak Forward Surge Current - Amperesversus Number Of Cycles At 60Hz - Cycles



Peak Forward Surge Current - Amperesversus Pulse Duration - Milliseconds (mS)

Figure 6
Reverse Recovery Time Characteristic And Test Circuit Diagram

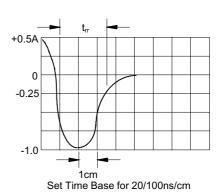


Input impedance = 1 megohm, 22pF

2. Rise Time = 10ns max.

Source impedance = 50 ohms

3. Resistors are non-inductive





Micro Commercial Components

Ordering Information:

Device	Packing	
Part Number-TP	Tape&Reel: 5Kpcs/Reel	

IMPORTANT NOTICE

Micro Commercial Components Corp. reserves the right to make changes without further notice to any product herein to make corrections, modifications, enhancements, improvements, or other changes. **Micro Commercial Components Corp.** does not assume any liability arising out of the application or use of any product described herein; neither does it convey any license under its patent rights, nor the rights of others. The user of products in such applications shall assume all risks of such use and will agree to hold **Micro Commercial Components Corp.** and all the companies whose products are represented on our website, harmless against all damages.

LIFE SUPPORT

MCC's products are not authorized for use as critical components in life support devices or systems without the express written approval of Micro Commercial Components Corporation.

CUSTOMER AWARENESS

Counterfeiting of semiconductor parts is a growing problem in the industry. Micro Commercial Components (MCC) is taking strong measures to protect ourselves and our customers from the proliferation of counterfeit parts. MCC strongly encourages customers to purchase MCC parts either directly from MCC or from Authorized MCC Distributors who are listed by country on our web page cited below. Products customers buy either from MCC directly or from Authorized MCC Distributors are genuine parts, have full traceability, meet MCC's quality standards for handling and storage. MCC will not provide any warranty coverage or other assistance for parts bought from Unauthorized Sources. MCC is committed to combat this global problem and encourage our customers to do their part in stopping this practice by buying direct or from authorized distributors.