

## T-1 3/4 (5mm) BI-LEVEL LED INDICATOR

Part Number: WP1503EB/2GD

Green

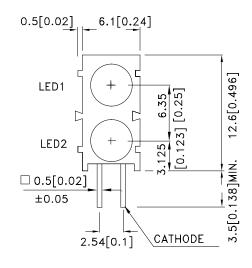
### **Features**

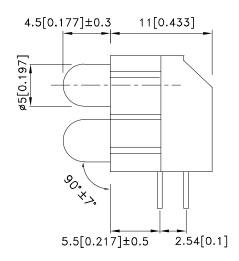
- PRE-TRIMMED LEADS FOR PC BOARD MOUNTING.
- STACKABLE UNITS.
- COLORS CAN BE MIXED IN A SINGLE HOUSING.
- I.C. COMPATIBLE.
- BLACK CASE ENHANCES CONTRAST RATIO.
- WIDE VIEWING ANGLE.
- HIGH RELIABILITY LIFE MEASURED IN YEARS.
- UL RATING: 94V-0.
- HOUSING MATERIAL: TYPE 66 NYLON.
- RoHS COMPLIANT.

### Description

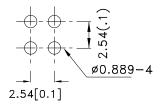
The Green source color devices are made with Gallium Phosphide Green Light Emitting Diode.

## **Package Dimensions**









- 1. All dimensions are in millimeters (inches).
- 2. Tolerance is  $\pm 0.25(0.01")$  unless otherwise noted.
- 3. Lead spacing is measured where the leads emerge from the package.4. Specifications are subject to change without notice.





PAGE: 1 OF 4 SPEC NO: DSAF0520 **REV NO: V.4 DATE: MAY/21/2007** APPROVED: WYNEC **CHECKED: Allen Liu** DRAWN: Y.L.LI ERP: 1102000676

# Kingbright

## **Selection Guide**

Part No.	Dice	Lens Type	lv (mcd) [2] @ 10mA		Viewing Angle [1]
		,,	Min.	Тур.	201/2
WP1503EB/2GD	Green (GaP)	GREEN DIFFUSED	5	20	60°

- θ1/2 is the angle from optical centerline where the luminous intensity is 1/2 the optical centerline value.
  Luminous intensity/ luminous Flux: +/-15%.

# Electrical / Optical Characteristics at TA=25°C

Symbol	Parameter	Device	Тур.	Max.	Units	Test Conditions
λpeak	Peak Wavelength	Green	565		nm	IF=20mA
λD [1]	Dominant Wavelength	Green	568		nm	IF=20mA
Δλ1/2	Spectral Line Half-width	Green	30		nm	IF=20mA
С	Capacitance	Green	15		pF	VF=0V;f=1MHz
VF [2]	Forward Voltage	Green	2.2	2.5	V	IF=20mA
lr	Reverse Current	Green		10	uA	VR = 5V

- 1.Wavelength: +/-1nm.
- 2. Forward Voltage: +/-0.1V.

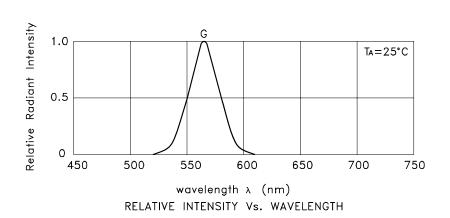
## Absolute Maximum Ratings at TA=25°C

Parameter	Green	Units	
Power dissipation	62.5	mW	
DC Forward Current	25	mA	
Peak Forward Current [1]	140	mA	
Reverse Voltage	5	V	
Operating/Storage Temperature	-40°C To +85°C		
Lead Solder Temperature [2]	260°C For 3 Seconds		
Lead Solder Temperature [3]	260°C For 5 Seconds		

- 1. 1/10 Duty Cycle, 0.1ms Pulse Width.
- 2. 2mm below package base.
  3. 5mm below package base.

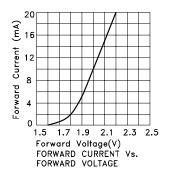
SPEC NO: DSAF0520 **REV NO: V.4** DATE: MAY/21/2007 PAGE: 2 OF 4 APPROVED: WYNEC **CHECKED: Allen Liu** DRAWN: Y.L.LI ERP: 1102000676

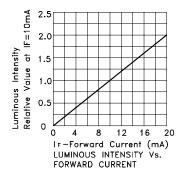
# **Kingbright**

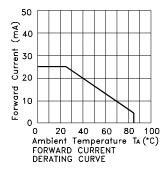


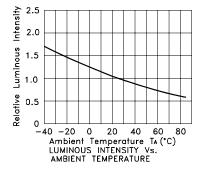
### Green

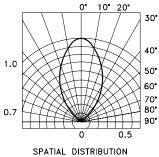
### WP1503EB/2GD





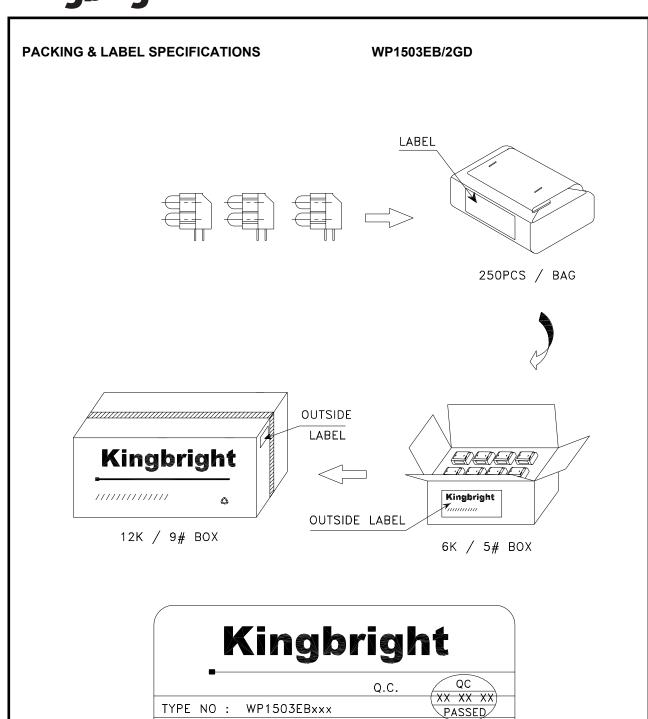


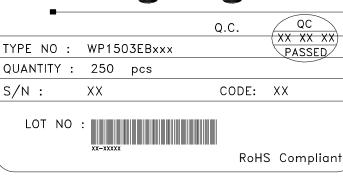




SPEC NO: DSAF0520 APPROVED: WYNEC REV NO: V.4 CHECKED: Allen Liu DATE: MAY/21/2007 DRAWN: Y.L.LI PAGE: 3 OF 4 ERP: 1102000676

# Kingbright





SPEC NO: DSAF0520 APPROVED: WYNEC

**REV NO: V.4 CHECKED: Allen Liu** 

S/N:

DATE: MAY/21/2007 DRAWN: Y.L.LI

PAGE: 4 OF 4 ERP: 1102000676