

4.7mm HOUSING FOR LED LAMP WITH WIRE

PRELIMINARY SPEC

Part Number: WP1533AA/YD14V-W152 Yellow

Features

- OUTSTANDING MATERIAL EFFICIENCY.
- RELIABLE AND RUGGED.
- IC COMPATIBLE / LOW CURRENT CAPABILITY.
- UL RATING: 94V-0.
- HOUSING MATERIAL: TYPE 66 NYLON.
- 14V INTERNAL RESISTOR.
- RoHS COMPLIANT.

Description

The Yellow source color devices are made with Gallium Arsenide Phosphide on Gallium Phosphide Yellow Light Emitting Diode.

Package Dimensions

Fig.1:

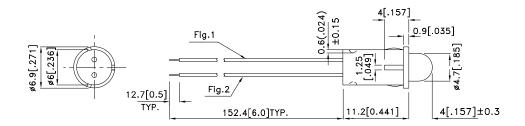
ANODE LEAD :RED INSULATION LEAD ,24 AWG ,UL#1007,ø1.45mm, TIN OVERCOAT WIRE, STRIP 12.7mm.

Fig. 2:

CATHODE LEAD :BLACK INSULATION LEAD ,24 AWG,UL#1007 ,ø1.45mm, TIN OVERCOAT WIRE, STRIP 12.7mm.

Fig.3 :

STAKING TO FIX THE HOLDER AND LED .



- 1. All dimensions are in millimeters (inches).
- 2. Tolerance is $\pm 0.25(0.01")$ unless otherwise noted.
- 3. Lead spacing is measured where the leads emerge from the package.4. Specifications are subject to change without notice.





SPEC NO: DSAH0599 **REV NO: V.2 DATE: MAY/08/2007** PAGE: 1 OF 4 APPROVED: WYNEC **CHECKED: Allen Liu** DRAWN: Y.L.LI ERP: 1102009533

Kingbright

Selection Guide

Part No.	Dice	Lens Type	lv (mcd) [2] V= 14V		Viewing Angle [1]
		7,	Min.	Тур.	201/2
WP1533AA/YD14V-W152	Yellow (GaAsP/GaP)	YELLOW DIFFUSED	5	20	60°

- Notes: 1. θ 1/2 is the angle from optical centerline where the luminous intensity is 1/2 the optical centerline value. 2. Luminous intensity/ luminous Flux: +/-15%.

Electrical / Optical Characteristics at TA=25°C

Symbol	Parameter	Device	Тур.	Max.	Units	Test Conditions
λpeak	Peak Wavelength	Yellow	590		nm	VF=14V
λD [1]	Dominant Wavelength	Yellow	588		nm	VF=14V
Δλ1/2	Spectral Line Half-width	Yellow	35		nm	VF=14V
lF	Forward Current	Yellow	10.5	13.5	mA	VF=14V
lR	Reverse Current	Yellow		10	uA	V _R = 5V

Absolute Maximum Ratings at TA=25°C

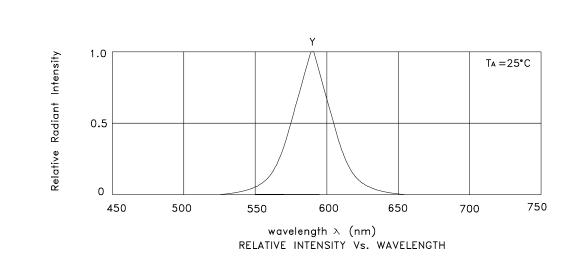
Absolute Muximum Nutings at 1A 20 0				
Parameter	Yellow	Units		
Power dissipation	160	mW		
Forward Voltage	16	V		
Reverse Voltage	5	V		
Operating Temperature	-40°C To +70°C			
Storage Temperature	-40°C To +85°C			
Lead Solder Temperature [1]	260°C For 3 Seconds			
Lead Solder Temperature [2]	260°C For 5 Seconds			

- 1. 2mm below package base.
- 2. 5mm below package base.

SPEC NO: DSAH0599 REV NO: V.2 DATE: MAY/08/2007 PAGE: 2 OF 4 APPROVED: WYNEC **CHECKED: Allen Liu** DRAWN: Y.L.LI ERP: 1102009533

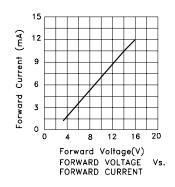
Note: 1.Wavelength: +/-1nm.

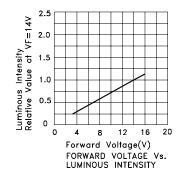
Kingbright

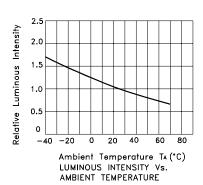


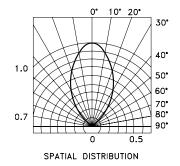
Yellow

WP1533AA/YD14V-W152





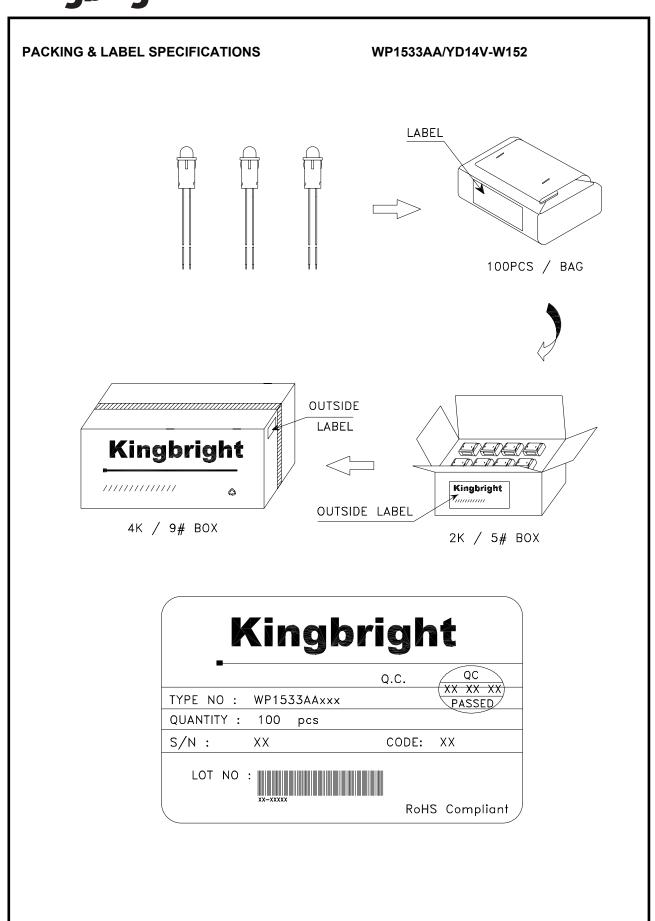




 SPEC NO: DSAH0599
 REV NO: V.2
 DATE: MAY/08/2007
 PAGE: 3 OF 4

 APPROVED: WYNEC
 CHECKED: Allen Liu
 DRAWN: Y.L.LI
 ERP: 1102009533

Kingbright



SPEC NO: DSAH0599 APPROVED: WYNEC REV NO: V.2 CHECKED: Allen Liu DATE: MAY/08/2007 DRAWN: Y.L.LI PAGE: 4 OF 4 ERP: 1102009533