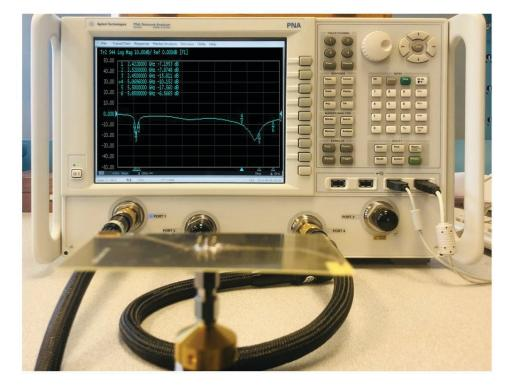
ACAG0301-24505500-EVB

Description

ACAG0301-24505500-EVB Evaluation boards are designed to provide a means to facilitate engineering evaluation of the dual band Wi-Fi chip antenna : ACAG0801-24505500-T working at 2450 and 5500 MHz. With a typical bandwidth of 100 MHz and 800 MHz in the respective frequency ranges, the chip can be used for applications including but not limited to Wi-Fi, Bluetooth, BLE and ISM.

To evaluate the performance of antenna, calibrate the Vector Network analyzer (VNA) for the testing frequency band and connect the evaluation board to the calibrated port using the given SMA connector on the board.





5101 Hidden Creek Ln Spicewood TX 78669 Phone: 512-371-6159 | Fax: 512-351-8858 For terms and conditions of sales, please visit: www.abracon.com

REVISED: 08-20-19



90.0 x 50.0 mm



90.0 x 50.0 mm

ACAG0301-24505500-EVB

Evaluation Board with Chip Antenna Layout

Crip Antenna Crip Antenna 90

Evaluation Board dimension : 90 x 50 mm

Unit: mm

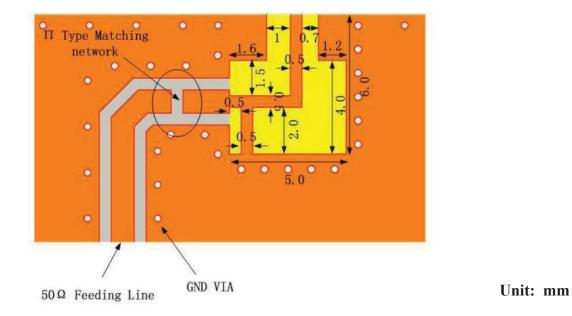


5101 Hidden Creek Ln Spicewood TX 78669 Phone: 512-371-6159 | Fax: 512-351-8858 For terms and conditions of sales, please visit: www.abracon.com

ABRACON IS ISO9001-2015 CERTIFIED

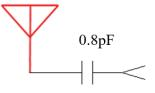
ACAG0301-24505500-EVB

Chip Antenna Layout



Matching Network on EVB:

Antenna matching network is designed using a capacitor (0.8 pF) near the input terminal as shown in the above figure.



Note :

- 1. Yellow highlighted space represents the ground clearance area around the chip antenna.
- 2. Desired clearance area : 6.0 x 5.0 mm
- 3. Width of the 50 Ω line is designed in accordance with the PCB thickness and material considered.
- 4. Matching network (Pi network) provided is in accordance with the EVB layout and matching will differ in the actual customer PCB depending on the layout.



5101 Hidden Creek Ln Spicewood TX 78669 Phone: 512-371-6159 | Fax: 512-351-8858 For terms and conditions of sales, please visit: www.abracon.com

REVISED: 08-20-19

ABRACON IS ISO9001-2015 CERTIFIED



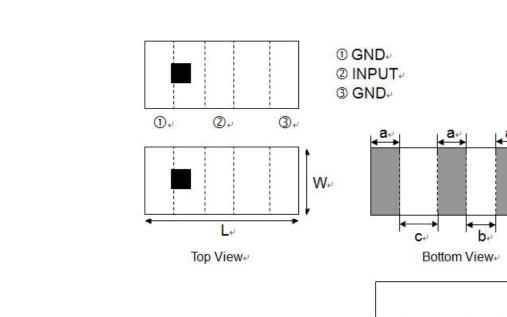
90.0 x 50.0 mm



90.0 x 50.0 mm

ACAG0301-24505500-EVB

Chip Antenna Dimension



Symbol	L	W	Т	a	b	c
Dimensions	3.2+/-0.2	1.6+/-0.2	1.2+/-0.1	0.5+/-0.1	0.7+/-0.1	1.0+/-0.1

Unit: mm

ATTENTION: Abracon LLC's products are COTS – Commercial-Off-The-Shelf products; suitable for Commercial, Industrial and, where designated, Automotive Applications. Abracon's products are not specifically designed for Military, Aviation, Aerospace, Life-dependent Medical applications or any application requiring high reliability where component failure could result in loss of life and/or property. For applications requiring high reliability and/or presenting an extreme operating environment, written consent and authorization from Abracon LLC is required. Please contact Abracon LLC for more information.



5101 Hidden Creek Ln Spicewood TX 78669 Phone: 512-371-6159 | Fax: 512-351-8858 For terms and conditions of sales, please visit: www.abracon.com

REVISED: 08-20-19

T₽

