
# TPIBU100 SERIES

100W Open Frame Type Industrial Power Supplies

### **Features:**

- Wide Operating Voltage 90 to 260 VAC,47 to 63 Hz
- Internal EMI filter
- Single Output
- Active Power Factor Correction
- Size: 3"x5"x1.18"
- Operating temperature -20~70°C
- Class I
- 3 year warranty



## **Electrical Characteristics:**

Vin	Safety Approvals Input Voltage Range	100~240VAC		
	Operate Voltage Range	90~260VAC		
fin	Input Frequency		47~63Hz	
PF	Power Factor Correction	Io=Full load, Vin=240VAC	0.95~1	
Ро	Output Power Range		See rating chart	
Vo	Output Voltage Range		See rating chart	
lo	Output Current Range		See rating chart	
lil	Input Current (Low Line)	lo=Full load, Vin=100VAC	2.0A (max.)	
lih	Input Current (High Line)	lo=Full load, Vin=240VAC	2.0A (max.)	
lr	Low Line Inrush Current	lo=Full load, 25°C, Cool start, Vin=115VAC	50A (max.)	
	High Line Inrush Current	lo=Full load, 25°C, Cool start, Vin=230VAC	100A (max.)	
Eff	Efficiency	lo=Full Load, Vin=230VAC	70~85%	
REG-i	Line Regulation	lo=Full Load	0.5~1%	
REG-o	Load Regulation	Vin=230VAC	2~5%	
OVP	Over Voltage Protection	Over Voltage Protection	112~132%	
ОСР	Over Current Protection	Over Current Protection	110~150%	
Ttr	Time of Transient Response	lo=Full Load to Half Load, Vin=100VAC	4mS (max.)	
Th	Hold-Up Time	Io=Full Load, Vin=110VAC	16mS (min.)	
Ts	Start Up Time	Io=Full Load, Vin=100VAC	3S (max.)	
Vp-p	Ripple & Noise(Peak to Peak)	Full Load, Vin=90VAC	1% (max.)	
llk	Safety Ground Leakage Current	Vin=240VAC/60Hz	0.75mA (max.)	
TC	Temperature Coefficient	All output	±0.04%/°C	
Pno	No-Load Power Consumption	No load, Vin=230VAC	See rating chart	
Vps	Dielectric Withstanding Voltage for Primary to secondary	Primary to secondary	4242VDC (min.)	
Vpg	Dielectric Withstanding Voltage for Primary to PE	Primary to PE	2594VDC (min.)	
Ris	Isolation Resistance	Test Voltage=500VDC	50M $\Omega$ (min.)	

Note: The Ripple & Noise which is under 3.3VDC at  $2\%\ \text{max}$ 

### **Environmental**

То	Operating Temperature	See derating curve
Ts	Storage Temperature	-40~85°C
Но	Operating Humidity	0~95%
Hr	Storage Humidity	0~95%
MTBF	Operating Temperature at 25°C , Calculated per MIL-HDBK-217F	0.1M Hrs (min.)
Pd	Derate linearly from 100% load at 50°C to 50% load at 70°C	

# **Application:**

- Industrial PC
- Electrical Test & Measurement Instruments
- Communication equipment
- AV equipment

# Safety Approvals: CB



UL/c-UL(UL 60950-1:2nd Edition) TUV/GS(EN 60950-1:2nd Edition)



# **TPIBU100 SERIES**

100W Open Frame Type Industrial Power Supplies

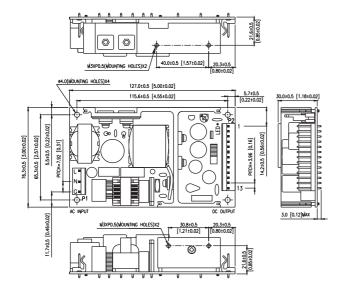
# **Output Voltage And Current Rating Chart (Single Output):**

Model Number	Output Voltage	Output Current	Total Regulation	Max. Output Power	Pno (max.)
TPIBU100-101	3 ~ 5 VDC	18.00 ~ 10.80 A	5%	54W	6W
TPIBU100-102	5 ~ 6 VDC	14.00 ~ 11.66 A	5%	70W	6W
TPIBU100-103	6 ~ 9 VDC	13.33 ~ 8.88 A	5%	80W	6W
TPIBU100-104	9 ~ 11 VDC	11.11 ~ 9.09 A	5%	100W	6W
TPIBU100-105	11 ~ 13 VDC	9.09 ~ 7.69 A	3%	100W	6W
TPIBU100-106	13 ~ 16 VDC	7.69 ~ 6.25 A	3%	100W	6W
TPIBU100-107	16 ~ 21 VDC	6.25 ~ 4.76 A	3%	100W	6W
TPIBU100-108	21 ~ 27 VDC	4.76 ~ 3.70 A	2%	100W	6W
TPIBU100-109	27 ~ 33 VDC	3.70 ~ 3.03 A	2%	100W	6W
TPIBU100-110	33 ~ 40 VDC	3.03 ~ 2.50 A	2%	100W	6W
TPIBU100-111	40 ~ 50 VDC	2.50 ~ 2.00 A	2%	100W	6W

#### **PIN CHART**

PIN	1	2	3	4	5	6	7	8	9	10	11	12	13
TPIBU100-1XX	OUT	OUT	OUT	OUT	OUT	OUT	RTN	RTN	RTN	RTN	RTN	RTN	N/C

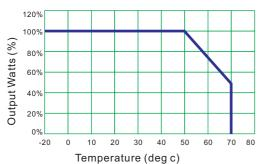
### **Mechanical Specifications:**



#### Note:

- 1. Dimensions are shown in mm.
- 2. Weight: 345gs approx.
- 3. Input connector mates with Molex housing 09-52-4054 and Molex 2478 series crimp terminal.
- 4. Output connector mates with Molex housing 09-52-4134 and Molex 2478 series crimp terminal.

# **Derating Cruve:**



- 1. Operating Temperature: -20 to 70°C
- 2. Derate linearly from 100% load at 50°C to 50% load at 70°C

