Datamate Connectors


Female Crimp

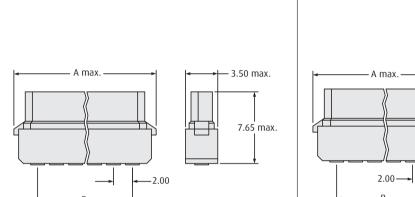
- Part numbers are for housings and the equivalent number of contacts.
- Contacts are rear insertable.
- For British Standard versions see pages 14 to 15

Α

В

- Hoods & cable assembly service available contact datamate@harwin.com.
- Spare contacts are available see page 16.

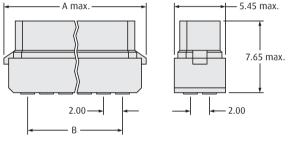




(Total No. of contacts - 1) x 2

B + 5.15

A B + 5.15 B Total No. of contacts – 2



TOOLS

Recommended Crimp Tool - M22520/2-01

Positioner – T5747

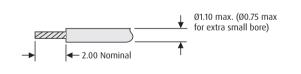
Contact Insertion/Removal Tool - Z80-280

See pages 77 to 79

Instruction sheets available at www.harwin.com/downloads/instructions

WIRE STRIPPING DETAILS

DOUBLE ROW



HOW TO ORDER



SERIES CODE

ТҮРЕ				
788	Extra Small Bore, Double Row	889	Large Bore, Double Row	
798	Extra Small Bore, Single Row	898	Small Bore, Single Row	
888	Small Bore, Double Row	899	Large Bore, Single Row	

FINISH

01 Gold + Tin

05 Gold

60 Gold

6

TOTAL NO. OF CONTACTS					
Single Row	02 to 07, 17				
Double Row	04, 06, 08, 10, 12, 14, 16, 18, 20, 26, 34				

All dimensions in mm.

www.harwin.com

















