

features



- Ø8.1mm mounting
- Nickel plated brass housing, Sealed to IP67
- Wide viewing angle
- Water clear lens for good on/off contrast ratio
- Internal reverse protection diode fitted as standard in all voltage models
- · Internally potted for use in high vibration applications
- Pack Quantity = 10 Pieces

specifications

Typical characteristics (Ta = 25°C)

| Part Number | Colour | Voltage Vac/dc | Current DC (mA) | Luminous Intensity (mcd) | Wave Length (nm) | Operating Temp. (°C) | Storage Temp. (°C) | De-rating Graphs |
|----------------|--------|-------------------|-----------------------|--------------------------------|------------------------|----------------------------|--------------------------|---------------------|
| 502-501-21 | Red | 12 Vdc | 20 | 600 | 630 | -40 - +80 | -40 - +100 | D |
| 502-930-21 | Blue | 12 Vdc | 20 | 140 | 465 | -30 - +85 | -40 - +100 | U |
| 502-997-21 | White | 12 Vdc | 20 | 27000 | * See below | -30 - +85 | -40 - +100 | 1 |
| 502-501-23 | Red | 28 Vdc | 20 | 600 | 630 | -40 - +80 | -40 - +100 | D |
| 502-521-23 | Yellow | 28 Vdc | 20 | 600 | 585 | -40 - +80 | -40 - +100 | D |
| 502-532-23 | Green | 28 Vdc | 20 | 800 | 515 | -40 - +80 | -40 - +100 | F |
| 502-930-23 | Blue | 28 Vdc | 20 | 140 | 465 | -30 - +85 | -40 - +100 | U |

| 997F-C | *Typical emission colour White | | | | |
|--------|--------------------------------|---|---|---|--|
| х | 0.31 | - | - | - | |
| у | 0.32 | - | - | - | |

- Intensities (Iv) and colour shades of white (x, y co-ordinates) may vary between LEDs within a batch
- Products must be de-rated according to the de-rating information. Each de-rating graph refers to specific LEDs. Please refer to graphs on page 3.
- Luminous intensity is measured at 20mÅ on a discrete LED unless otherwise stated.

to order

to order please contact us on: t: +44 (0)1229 582 430

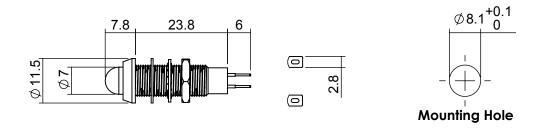
f: +44 (0)1229 585 155 e: sales@marl.co.uk w: www.leds.co.uk







technical data



Anode termination indicated by red sleeve. Mounting hole to be clean and burr free.

Dimensions in mm (typical) Not to scale

housing material push on connectors

| Body | Bright Nickel Plated Brass | |
|-----------------------|--------------------------------|--|
| Nut | Bright Nickel Plated Brass | 14.5 |
| Panel Seal | Viton | |
| Termination | Brass with Silver Flash finish | 3.7 |
| Lens | Polycarbonate | |
| Encapsulation | PC5430 Resin | 925-000-00 is brass tin plated - for use with 502 series lamps |
| Lock Washer Header | Spring Steel - | Dimensions in mm (typical). Not to scale. |

technical characteristics

| Series | Max. Power Dissipation | Max. Reverse Voltage | Panel Cutout | Nut Mounting Torque | Min. Mounting Centres | Max. Panel Thickness |
|--------|---------------------------|-------------------------|--------------|------------------------|--------------------------|-------------------------|
| 502 | 700 | 3*/1000^ | 8.1 | 0.6 | 14.5 | 1.5 - 13.0 |
| units | mW | Vdc | mm | Nm | mm | mm |

optional flying lead terminators

| Order Code Suffix | Supply Voltage | Wire Colour | Wire Length | No/Diameter of Conductor | <u>Diameter</u> Insulation | Comments |
|----------------------|-------------------|--------------------------|----------------|--------------------------|-------------------------------|----------------------|
| 15 | DC products | Red-anode/ Black-cathode | 150mm | | | |
| 15 | AC products | Brown-live/ Blue-neutral | 150mm | 19/0.15mm | 1.2mm | Customised |
| 19 | DC products | Red-anode/ Black-cathode | 1000mm | 19/0.1511111 | 1.211111 | lengths available |
| 19 | AC products | Brown-live/ Blue-neutral | 1000mm | | | availabio |

to order

to order please contact us on: t: +44 (0)1229 582 430 f: +44 (0)1229 585 155

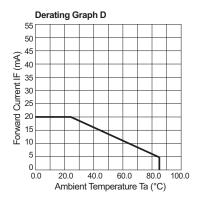
e: sales@marl.co.uk w: www.leds.co.uk

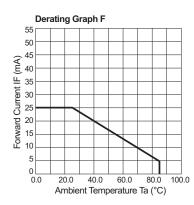


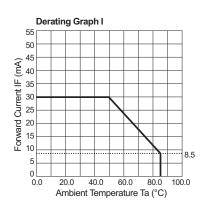




de-rating information







also available

Part numbers also available in the 502 series:

| Part | Colour | Voltage | |
|---------------|--------|---------------|--|
| Number | Colour | Vopr | |
| 502-501-20 | Red | 5/6 Vdc | |
| 502-501-86-19 | Red | 115 Vac 60 Hz | |
| 502-930-21-19 | Blue | 12 Vdc | |

The products listed here illustrate all of the options available to order. These products may have custom modifications that alter their operation beyond the generic information contained within this datasheet. Please contact sales for further information.

RP = Reverse Polarity

to order

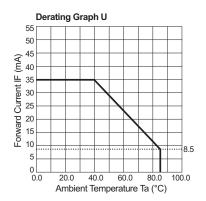
to order please contact us on: t: +44 (0)1229 582 430 f: +44 (0)1229 585 155 e: sales@marl.co.uk w: www.leds.co.uk







de-rating information continued



to order

to order please contact us on: t: +44 (0)1229 582 430 f: +44 (0)1229 585 155 e: sales@marl.co.uk w: www.leds.co.uk







design considerations

Electro-Static Discharge (ESD)

Build up of electro-static discharge occurs in many situations involving people moving and handling products. The range of possible situations is very diverse but voltage levels as high as several thousand volts can and do arise in many individual situations. When an operator charged up to these levels handles a static sensitive device, there is a very probable likelihood that the device will be irreversibly damaged. It is essential that precautions are taken at all stages during manufacture and assembly of these products. Although LEDs were never considered to be static sensitive devices, changes in manufacturing technology and materials used to produce higher intensity products over a large range of the wavelength spectrum have changed this. Marl has an approved system of ESD control from goods in, through production and into final packing and despatch. Marl recommend all users of LED based products follow the guidelines of BS 100015.

Power De-Rating

The forward voltage/ current value of an LED is dependant upon the ambient temperature of the environment in which it is operated. Therefore, care must be taken to operate the LED at the correct voltage/ current values, depending upon the ambient temperature. Consequently, a recommendation regarding operating voltages and currents is given in order to address these temperature effects. This recommendation is termed 'de-rating'. It is usual for forward voltages and currents to be specified for ambient temperature of 25°C. However, because the values of these qualities vary with temperature, please refer to the de-rating graphs for correct operation. Marl accept no liability for any product that is operated higher than the stated voltage.

to order

to order please contact us on: t: +44 (0)1229 582 430 f: +44 (0)1229 585 155 e: sales@marl.co.uk w: www.leds.co.uk



