Surface Mount

RF Transformer

0.03 to 75 MHz

T16-6T+T16-6T



+RoHS Compliant

The +Suffix identifies RoHS Compliance. See our web site for RoHS Compliance methodologies and qualifications

Maximum Ratings

Operating Temperature	-20°C to 85°C
Storage Temperature	-55°C to 100°C
RF Power	0.25W
DC Current	30mA
Dermonant demons may essure if any	of those limits are avecade

Pin Connections

PRIMARY DOT	4
PRIMARY	6
SECONDARY DOT	3
SECONDARY	1
SECONDARY CT	2
NOT USED	5

Applications

Features

good return loss

HF/VHF systems · impedance matching

plug-in (X65) leads

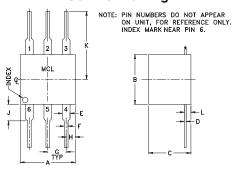
Transformer Electrical Specifications

Ω RATIO (Secondary/Primary)	FREQUENCY (MHz)	INSERTION LOSS*		
		3 dB MHz	2 dB MHz	1 dB MHz
16	0.03-75	0.03-75	0.06-30	0.1-20

^{*}Insertion Loss is referenced to mid-band loss, 0.5 dB typ.

• also available with surface mount gull wing (KK81)

Outline Drawing



F	E	D	C	B	A
. 020	. 042	. 010	. 23	. 27	. 30
0.51	1.07	0.25	5.84	6.86	7.62
wt	L	K	J	H	G
grams	. 036	. 31	. 09	. 05	.100
0.50	0.91	7.87	2.29	1.27	2.54

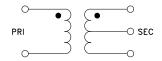
Outline Dimensions (inch)

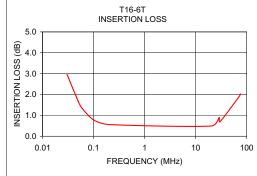
E	D	С	В	Α
.042	.010	.23	.27	.30
1.07	0.25	5.84	6.86	7.62
	1/	J	н	G
L	r.	J	п	G
.036	.31	.09	.05	.100
		.010 .042	.23 .010 .042 5.84 0.25 1.07	6.86 5.84 0.25 1.07

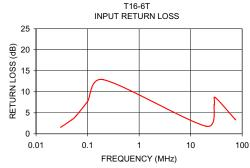
Typical Performance Data

FREQUENCY (MHz)	INSERTION LOSS (dB)	INPUT R. LOSS (dB)	
0.03	2.98	1.55	
0.05	1.66	3.37	
0.06	1.33	4.30	
0.10	0.78	7.70	
0.20	0.56	12.89	
20.00	0.49	1.81	
28.74	0.90	6.92	
30.00	0.70	8.64	
72.34	1.93	3.49	
75.00	2.03	3.32	

Config. A







- A. Performance and quality attributes and conditions not expressly stated in this specification document are intended to be excluded and do not form a part of this specification document.

 B. Electrical specifications and performance data contained in this specification document are based on Mini-Circuit's applicable established test performance criteria and measurement instructions.

 C. The parts covered by this specification document are subject to Mini-Circuit satandard limited warranty and terms and conditions (collectively, "Standard Terms"); Purchasers of this part are entitled to the rights and benefits contained therein. For a full statement of the Standard Terms and the exclusive rights and remedies thereunder, please visit Mini-Circuits' website at www.minicircuits.com/MCLStore/terms.jsp