



RF Cable Assemblies Technical Data Sheet

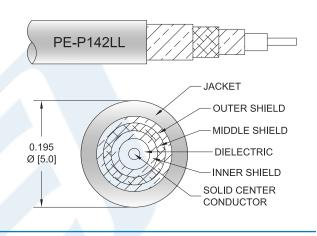
PE3C1037-200CM

Configuration

- Connector 1: SMA Male
- Connector 2: N Male Right Angle
- Cable Type: PE-P142LL

Features

- 83% Velocity of Propagation
- Shielding effectiveness > 95 dB
- Maximum VSWR < 1.45:1 to 18 GHz
- Minimum Bend Radius of 1 inch
- Operating Temperature range of -55 to +125°C
- · ROHS and REACH Compliant
- · Same day shipment of custom lengths
- 100% Continuity, Hi-Pot, and RF tested



Description

The PE3C1037 series high performance test cable's 0.195 inch diameter and 83% phase velocity offer very low loss performance up to 18 GHz. The durable stainless steel connectors and FEP jacket provide a cost effective design ideal for test environments where a rugged cable assembly is required. The series is offered with Type N, TNC, and SMA connectors all rated to 18 GHz. A heavy duty boot provides improved strain relief and adds to the durability of the cable assemblies. These cable assemblies are built using a double shielded flexible cable, providing excellent shielding effectiveness of greater than 95 dB. All PE3C1037 cable assemblies are 100% Continuity, Hi-POT, and RF tested to published specifications. Custom lengths are built to order and shipped same day.

Electrical Specifications

Description	Minimum	Typical	Maximum	Units
Frequency Range	DC		18	GHz
VSWR			1.45:1	
Return Loss	14.72			dB
Velocity of Propagation		83		%
RF Shielding	95			dB
Capacitance		25 [82.02]		pF/ft [pF/m]

Click the following link (or enter part number in "SEARCH" on website) to obtain additional part information including price, inventory and certifications: SMA Male to N Male Right Angle Low Loss Cable 200 cm Length Using PE-P142LL Coax, RoHS PE3C1037-200CM

ISO 9001 : 2008 Registered

Pasternack Enterprises, Inc. • P.O. Box 16759, Irvine, CA 92623 Phone: (866) 727-8376 or (949) 261-1920 • Fax: (949) 261-7451



RF Cable Assemblies Technical Data Sheet



PE3C1037-200CM

Specifications by Frequency **F1** F4 Description **F2** F3 F5 Units 1 2 4.5 9 18 GHz Frequency Insertion Loss (Max.) 1.3 3 dB 1.1 1.7 2.3 1.46 Insertion Loss (Typ.) 1.07 1.92 2.57 dB 0.88 **Mechanical Specifications Cable Assembly** 78.74 in [200 cm] Length Diameter 0.875 in [22.23 mm] 0.44 lbs [199.58 g] Weight Cable PE-P142LL Cable Type Impedance 50 Ohms Inner Conductor Type Solid Inner Conductor Material and Plating Copper, Silver PTFE **Dielectric Type** Number of Shields 3 Shield Layer 1 Silver Plated Copper Tape Shield Layer 2 Aluminum Polyester Shield Layer 3 Silver Plated Copper Wire Jacket Material FEP, Green Jacket Diameter 0.195 in [4.95 mm] One Time Minimum Bend Radius 1 in [25.4 mm]

Click the following link (or enter part number in "SEARCH" on website) to obtain additional part information including price, inventory and certifications: SMA Male to N Male Right Angle Low Loss Cable 200 cm Length Using PE-P142LL Coax, RoHS PE3C1037-200CM

ISO 9001 : 2008 Registered

Pasternack Enterprises, Inc. • P.O. Box 16759, Irvine, CA 92623 Phone: (866) 727-8376 or (949) 261-1920 • Fax: (949) 261-7451



RF Cable Assemblies Technical Data Sheet

PE3C1037-200CM

B. D. a. 1999 Proceedings

Connectors

Description	Connector 1	Connector 2	
Туре	SMA Male	N Male Right Angle	
Specification	MIL-STD-348		
Impedance	50 Ohms	50 Ohms	
Contact Material and Plating	Beryllium Copper, Gold	Beryllium Copper, Gold	
Contact Plating Specification	ASTM-B488 50µ In. Minimum	ASTM-B488, 50µ In. Minimum	
Dielectric Type	PTFE	PTFE	
Outer Conductor Material and Plating		Passivated Stainless Steel	
Outer Conductor Plating Specification		SAE-AMS-2701	
Coupling Nut Material and Plating	Passivated Stainless Steel	Passivated Stainless Steel	
Coupling Nut Plating Specification	SAE-AMS-2700	SAE-AMS-2701	
Hex Size	5/16 Inch	3/4 Inch	
Torque	8 in-lbs [0.9 Nm]	14 in-lbs [1.58 Nm]	
Body Material and Plating	Passivated Stainless Steel	Passivated Stainless Steel	
Body Plating Specification	SAE-AMS-2700	SAE-AMS-2701	

Environmental Specifications

Temperature Operating Range

-55 to +125 deg C

12/17/2015

Compliance Certifications (visit www.Pasternack.com for current document) RoHS Compliant Yes

RoHS Compliant REACH Compliant

Plotted and Other Data

Notes:

• Values at 25°C, sea level.

Click the following link (or enter part number in "SEARCH" on website) to obtain additional part information including price, inventory and certifications: SMA Male to N Male Right Angle Low Loss Cable 200 cm Length Using PE-P142LL Coax, RoHS PE3C1037-200CM

ISO 9001 : 2008 Registered

Pasternack Enterprises, Inc. • P.O. Box 16759, Irvine, CA 92623 Phone: (866) 727-8376 or (949) 261-1920 • Fax: (949) 261-7451

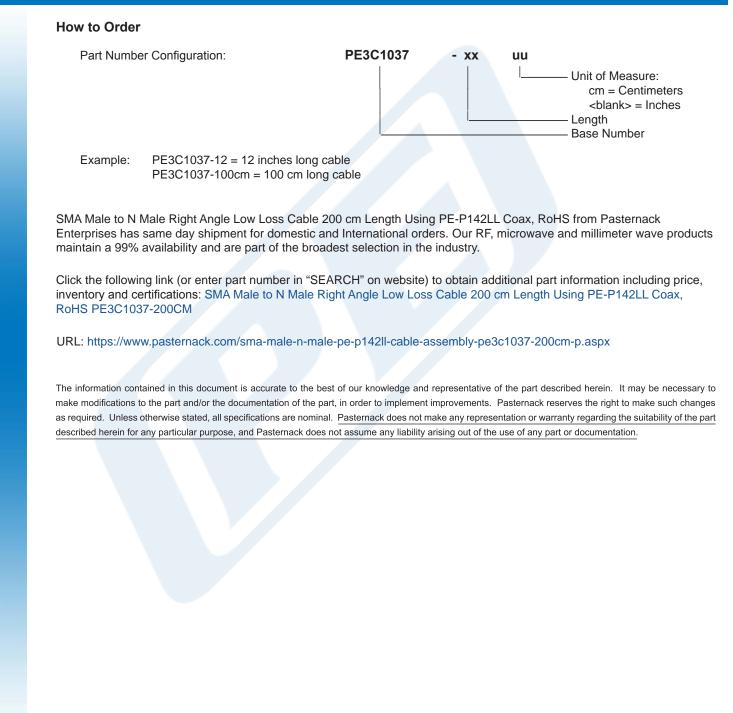






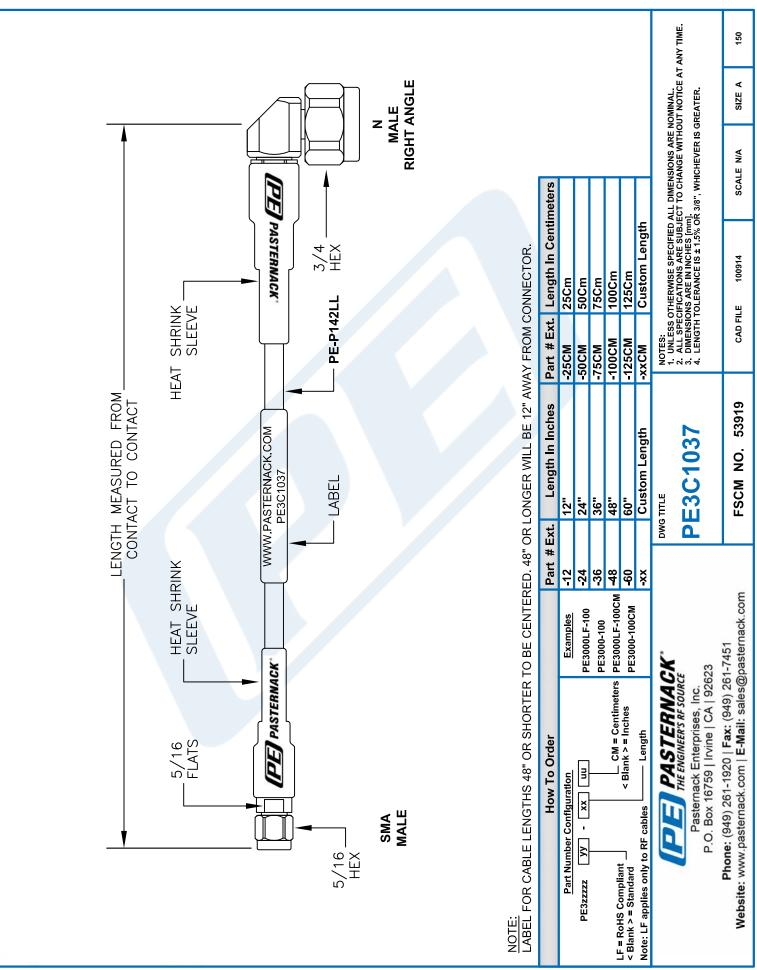
RF Cable Assemblies Technical Data Sheet

PE3C1037-200CM



Pasternack Enterprises, Inc. • P.O. Box 16759, Irvine, CA 92623 Phone: (866) 727-8376 or (949) 261-1920 • Fax: (949) 261-7451





PE3C1037-200CM CAD Drawing

SMA Male to N Male Right Angle Low Loss Cable 200 cm Length Using PE-P142LL Coax, RoHS